

# Artwork Content and Response Business Message Standard (BMS)

Release 3.6, Ratified, Mar 2023





# **Document Summary**

Document Item	Current Value
Document Name	Artwork Content and Response Business Message Standard (BMS)
Document Date	Mar 2023
Document Version	3.6
Document Issue	1
Document Status	Ratified

# **Work Request Reference**

Date of WR Submission to GSMP:	WR Submitter(s):	Refer to Work Request (WR) Number(s):
25-Jun-2014	GS1 G0	14-000110
12-Jul-2016	GS1 GO	16-000340
03-Oct-2018	GS1 GO	18-000319

# **Business Requirements Document (BRAD) Reference**

BRAD Title	BRAD Issue Date	BRAD Version
Intelligent Packaging	December 2010	1.0

# **Document Change History**

Date of Change	Version	Changed By	Reason for Change	Summary of Change
12-Jan-2012	BMS 3.0 - Issue 1	Mark Van Eeghem	BMS Release 3.0	See summary of changes
01-May-2013	.3 BMS 3.1 – Coen Janssen Issue 1		BMS Release 3.1	See summary of changes
15-Sep-2014	BMS 3.2 - Issue 1	Ewa Iwicka	BMS Release 3.2	See summary of changes
01-Mar-1017	BMS 3.3 – Issue 1	Ewa Iwicka	BMS Release 3.3	See summary of changes
15-Oct-2018	BMS 3.4 - Issue 1	Ewa Iwicka	BMS Release 3.4	See summary of changes
02-Feb-2021	BMS 3.5 - Issue 1	Miklos Bolyky	BMS Release 3.5	See summary of changes
05-Jan-2022	BMS 3.5.1 - Issue 1	Miklos Bolyky	BMS Release 3.5.1	See summary of changes
01-Mar-2023	BMS 3.6 - Issue 1	Miklos Bolyky	BMS Release 3.6	See summary of changes



#### **Disclaimer**

GS1®, under its IP Policy, seeks to avoid uncertainty regarding intellectual property claims by requiring the participants in the Work Group that developed this **Artwork Content and Response Business Message Standard (BMS)** to agree to grant to GS1 members a royalty-free licence or a RAND licence to Necessary Claims, as that term is defined in the GS1 IP Policy. Furthermore, attention is drawn to the possibility that an implementation of one or more features of this Specification may be the subject of a patent or other intellectual property right that does not involve a Necessary Claim. Any such patent or other intellectual property right is not subject to the licencing obligations of GS1. Moreover, the agreement to grant licences provided under the GS1 IP Policy does not include IP rights and any claims of third parties who were not participants in the Work Group.

Accordingly, GS1 recommends that any organization developing an implementation designed to be in conformance with this Specification should determine whether there are any patents that may encompass a specific implementation that the organisation is developing in compliance with the Specification and whether a licence under a patent or other intellectual property right is needed. Such a determination of a need for licencing should be made in view of the details of the specific system designed by the organisation in consultation with their own patent counsel.

THIS DOCUMENT IS PROVIDED "AS IS" WITH NO WARRANTIES WHATSOEVER, INCLUDING ANY WARRANTY OF MERCHANTABILITY, NONINFRINGMENT, FITNESS FOR PARTICULAR PURPOSE, OR ANY WARRANTY OTHER WISE ARISING OUT OF THIS SPECIFICATION. GS1 disclaims all liability for any damages arising from use or misuse of this Standard, whether special, indirect, consequential, or compensatory damages, and including liability for infringement of any intellectual property rights, relating to use of information in or reliance upon this document.

GS1 retains the right to make changes to this document at any time, without notice. GS1 makes no warranty for the use of this document and assumes no responsibility for any errors which may appear in the document, nor does it make a commitment to update the information contained herein.

GS1 and the GS1 logo are registered trademarks of GS1 AISBL.



# **Table of Contents**

1	Business Domain View					
	1.1	Intr	oduction	6		
	1.2	Refe	erences	6		
2	Bus	sines	s Context	6		
3	Bus	sines	s Transaction View	7		
	3.1	Bus	iness Collaboration - Manage Artwork Content	7		
	3.2	Bus	iness Transaction - Issue Artwork Content	9		
	3.3	Bus	iness Transaction - Confirm Artwork Content	10		
4	Bus	sines	s Information View	11		
	4.1	Artv	work Content (Message)	11		
	4.2	Artv	work Content Response (Message)	13		
	4.3	Artv	work Content Common (Components)	15		
		4.3.1	Artwork Content Copy Element	15		
		4.3.2	Artwork Content Data Carrier Element	18		
		4.3.3	Artwork Content Graphic Element	22		
		4.3.4	Artwork Content Locale	24		
		4.3.5	Artwork Content Piece Of Art	26		
		4.3.6	Artwork Content Response Status	28		
		4.3.7	Artwork Content Structured Copy Element	30		
		4.3.8	ArtworkContentTechnicalDrawing	32		
		4.3.9	Code Data Types	34		
	4.4	Enu	merations (message specific)	37		
		4.4.1	NonBinaryLogicEnumeration	37		
	4.5	Cod	le List	37		
5	Bus	sines	s Message Examples	38		
	5.1		mple 1			
	5.2		mple 2			
6		pleme	entation Considerations	45		
	6.1	Use	r Guide	45		
	6.2	Mes	ssage Specific Considerations	45		
		6.2.1	Association between XML Content and Artwork Templates	45		
		6.2.2	Artwork Content Response ("aka Roundtrip")	46		
	6.3	Attr	ribute or Element Specific Considerations	47		
		6.3.1	Copy Element Rich Text	47		
		6.3.2	Extensions	48		
		6.3.3	Graphic Elements	48		
		6.3.4	Locale & Locale Sequence	48		
		6.3.5	Piece of art Identification	49		
		6.3.6	Source & Source Reference Attributes	49		
		6.3.7	Use of "Comment" Attribute	50		



		6.3.8	Use of 'For Placement Only" and "is Content Approved" Attributes	50
		6.3.9	Use of "Number of Occurrences" Attributes	51
		6.3.10	Version and Version Date/Time	54
	6.4	Nutr	ient codes	54
7	Sun	nmar	y of Changes	60
	7.1		Release 3.0.1	
	7.2	BMS	Release 3.1	60
	7.3	BMS	Release 3.2	60
	7.4		Release 3.3	
	7.5	BMS	Release 3.4	63
	7.6	BMS	Release 3.5	63
	7.7	BMS	Release 3.5.1	63
	7.8		Release 3.6	
8	App	endi	ces	63
9	Ack		edgements	
	9.1	Worl	k Group	64
	9.2	Deve	elopment Team Members	65



#### 1 Business Domain View

#### 1.1 Introduction

#### **Message Definition**

## **Artwork Content Message Definition**

The Artwork Content message enables to send the product's artwork content that appears on a package (e.g. box, label, bag) or related materials (e.g. printed coupons).

#### **Artwork Content Response Message Definition**

The Artwork Content Response message facilitates electronic exception reporting upon processing of an Artwork Content message.

#### **Principles**

By trading information on the artwork content in a standard way, manufacturers and artwork/print vendors will improve processing time, quality, and efficiency. Current processes are numerous and time consuming. Each manufacturer follows different approaches, usually based on region and brand to communicate with their vendors, resulting in a very complex environment, increasing time to market and costs to deliver, while simultaneously reducing quality.

This Business Message Standard document defines a standard format for artwork content and a standard message flow whereby artwork content in this standard format is communicated. The standard communication approach will reduce processing time, increase productivity, and reduce error rates. In addition to improved manufacturer / vendor communications, the global schema and message processes could enable manufacturers to accurately communicate artwork content to eRetailers, driving eCommerce speed to market and quality.



**Note**: "Artwork Content" refers to text and graphics exchanged between two partners based on a previously agreed upon template. For example labels, point of sale materials, or displays.

#### 1.2 References

Reference Name	
BRAD Intelligent Packaging, GS1, 2010	
BMS eCom Domain Common Library Release 3.6	The documented design of components that are used in multiple messages within the eCom domain.
BMS Shared Common Library Release 3.6	The documented design of components that are used in multiple messages within the eCom domain and GDSN.

#### 2 Business Context

Context Category	Value(s)
Industry	All
Geopolitical	All
Product	All
Process	Align: Communication of Artwork Content

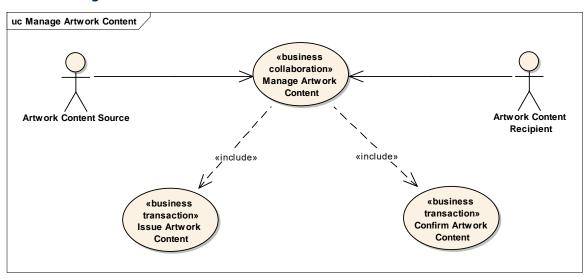


Context Category	Value(s)
System Capabilities	GS1 System: eCom Artwork Content Management Software Artwork Design Software / Artwork Presentation Software
Official Constraints	None

# 3 Business Transaction View

# 3.1 Business Collaboration - Manage Artwork Content

#### **Use Case Diagram**



#### **Use Case Definition**

Use Case ID	UC-1
Use Case Name	Manage Artwork Content
Use Case Description	The objective of this process is to enable trading partners to exchange the product's artwork content that appears on a package (e.g. box, label, bag) or related materials (e.g. printed coupons). This replaces the current cut & paste process which is error prone and labor intensive. This information can consist of textual information, barcode numbers, and references to artwork or logos that can appear on the package or related materials. The artwork content is converted into objects in a graphics layout, also known as artwork.
	Managing Artwork Content is an iterative process between the Artwork Content Source & Artwork Content Recipient that relates to artwork that is "work in progress". The process continues until the Artwork Content Source has approved the final artwork.
	Given that the process to exchange artwork content is just one part of the broader workflow process that includes the exchange and approval of graphics or artwork, this 'final approval' is communicated outside of the XML messaging and is based on approval of both the artwork content and the artwork.
Actors (Goal)	Artwork Content Source, Artwork Content Recipient
<b>Performance Goals</b>	

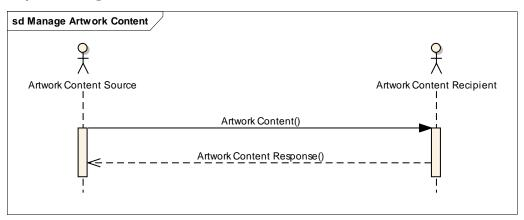


Use Case ID	UC-1			
Preconditions	Artwork Content has been created and assembled by the content source.  Artwork Content Source has provided artwork, logos, technical drawing, etc prior to or along with the artwork content, to the Artwork Content Recipient.			
Post conditions	The Artwork Content Recipient has received final approval of the artwork from the Artwork Content Source. This implies that all of the artwork content that appears on the artwork has also been approved.			
Scenario	Begins when Artwork Content Source has artwork content to share with Content Recipient.			
	Step #	Actor	Activity Step	
	1	Artwork Content Source	Transmits artwork content	
	2	Artwork Content Recipient	Receives artwork content	
	3	Artwork Content Recipient	Optionally, sends artwork content (response)	
	4	Artwork Content Source	Optionally, receives artwork content (response)	
	5	Steps 1 thru 4 continue until final approval of the artwork, including the content.		
	<b>Ends when</b> Artwork Content Recipient has received a notification from the Artwork Content Source that the Artwork Content and Artwork are approved.			

## **Activity Diagram**

Not applicable

## **Sequence Diagrams**





# 3.2 Business Transaction - Issue Artwork Content

#### **Use Case Definition**

Use Case ID	UC-1A			
Use Case Name	Issue Artwork Content			
Use Case Description	The objective is to enable the Artwork Content Source to send the product's artwork content that appears on a package (e.g. box, label, bag) or related materials (e.g. printed coupons). This reduces the use of current manual processes, such as phone, email, etc and standardizes the communication.			
	This information can consist of barcode numbers, textual information and references to artwork or logos that can appear on the package or related materials. The artwork content is converted into objects in a graphics layout, also known as artwork.			
Actors (Goal)	Artwork Co	ontent Source, Artwork Content Reci	pient	
Performance Goals				
Preconditions	Artwork Content has been created and assembled by the content source.  Artwork Content Source has provided artwork, logos, technical drawing, etc prior to or along with the artwork content, to the Artwork Content Recipient. Artwork Content Source has provided artwork and logos to the Artwork Content Recipient.			
Post conditions	Artwork Content Recipient has received the artwork content.			
Scenario (Primary & Secondary)	Begins when Artwork Content Source has artwork content to share with the Artwork Content Recipient.  Continues with			
	Step #	Actor	Activity Step	
	1 Artwork Content Source Transmits draft artwor		Transmits draft artwork content	
	2 Artwork Content Recipient Receives draft artwork content			
	<b>Ends when</b> Artwork Content Recipient has successfully received artwork content.			
Related Requirements	Not applicable			
Related Rules	Not applicable			



# **3.3** Business Transaction - Confirm Artwork Content

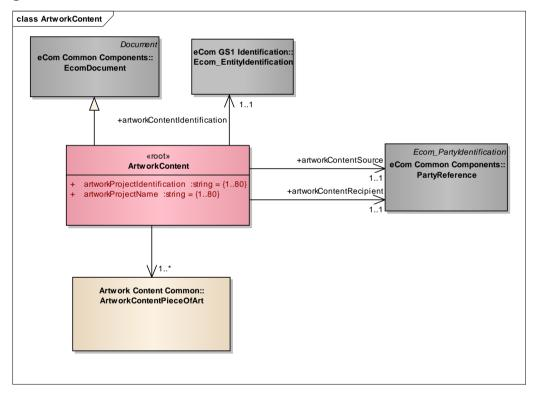
#### **Use Case Definition**

Use Case ID	UC-1B							
Use Case Name	Confirm Artwork Content							
Use Case Description	The objective is to send a response message from the Artwork Content Recipient (e.g. Artwork Studio) to the Artwork Content Source (e.g. Manufacturer) to facilitate electronic exception reporting rather than manual review.							
	The response has the following characteristics:							
	the artwor	rk content response must include all rk content source (i.e. copy elements ormation and additions and/or change						
	original ar artwork. A	t case scenario the artwork content r twork content message with statuses lternatively, the artwork content res rom the original artwork content mes	s confirming use of the content on the ponse may include content that is					
		artwork content response message oof for visual inspection that are out						
Actors (Goal)	Artwork Co	ontent Recipient, Artwork Content So	ource					
<b>Performance Goals</b>								
Preconditions	Content So Artwork Co Content So	ontent Recipient has received the art ource change of artwork occurs as a separa	work and/or logos from the Artwork					
Post conditions		ontent Source has received a respon n the artwork or indicating changes to	se with statuses confirming use of the othe content.					
Scenario (Primary)	Begins w content. Continues		es received and processed the artwork					
	Step #	Actor	Activity Step					
	1	Artwork Content Recipient	Transmits artwork content response					
	2	Artwork Content Source	Receives artwork content response					
	Ends whe	en Artwork Content Source has suc	ccessfully received artwork content					
Alternative Scenario (Secondary)	Not applica	able						
Related Requirements	Not applica	able						
Related Rules	Not applica	able						



# 4 Business Information View

## 4.1 Artwork Content (Message)



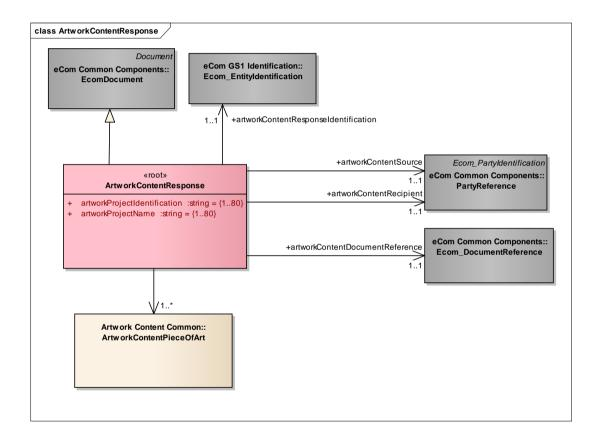


The content of the ArtworkContent class, its structure and component definitions can be accessed in the Global Data Dictionary: <a href="http://apps.gs1.org/GDD/bms/Version3\_4/Pages/bieDetails.aspx?semanticURN=urn:gs1:gdd:bie:ArtworkContent">http://apps.gs1.org/GDD/bms/Version3\_4/Pages/bieDetails.aspx?semanticURN=urn:gs1:gdd:bie:ArtworkContent</a>

Content	Attribute / Role	Datatype /Secondary class	Multiplicity	Definition	Requirements
ArtworkContent				The Artwork Content message enables to send the product's artwork content that appears on a package (e.g. box, label, bag) or related materials (e.g. printed coupons).	
Association	artworkContentSource	PartyReference	11	An entity providing the artwork content.;brad:intelligent_packaging:PK C-4	
Association	artworkContentRecipien t	PartyReference	11	An entity receiving the artwork content.;brad:intelligent_packaging:PK C-4	brad:intelligent_packaging:P KC-4
Generalization		EcomDocument		Basic information about the content of the message including version number, creation date and time and the placeholder for non-standard attributes.	
Association	artworkContentIdentific ation	Ecom_EntityIdentification	11	Provides the identification of the artwork content message.	brad:intelligent_packaging:P KC-1a WR 15-000314
Association		ArtworkContentPieceOfArt	1*	The artwork content details for one or more pieces of art.	brad:intelligent_packaging:P KC-4
Attribute	artworkProjectIdentifica tion	string	11	Name or number that identifies a work effort. This is typically an identifier for the project in an administrative system such as an MIS system, job tracking system, etc;brad:intelligent_packaging:PROJ-1	brad:intelligent_packaging:P ROJ-1
Attribute	artworkProjectName	string	11	Descriptive name for the project.;brad:intelligent_packaging:PR OJ-2	brad:intelligent_packaging:P ROJ-2



# 4.2 Artwork Content Response (Message)





The content of the ArtworkContentResponse class, its structure and component definitions can be accessed in the Global Data Dictionary: <a href="http://apps.gs1.org/GDD/bms/Version3\_4/Pages/bieDetails.aspx?semanticURN=urn:gs1:gdd:bie:ArtworkContentResponseResponse">http://apps.gs1.org/GDD/bms/Version3\_4/Pages/bieDetails.aspx?semanticURN=urn:gs1:gdd:bie:ArtworkContentResponseResponse</a>

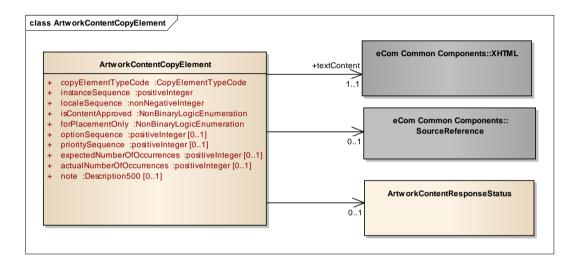
Content	Attribute / Role	Datatype /Secondary class	Multiplicity	Definition	Requirements
ArtworkContentRe sponse				The Artwork Content Response message facilitates electronic exception reporting upon processing of an Artwork Content message.	
Generalization		EcomDocument		Basic information about the content of the message including version number, creation date and time and the placeholder for non-standard attributes.	
Association	artworkContentResponseIde ntification	Ecom_EntityIdentification	11	Provides the identification of the artwork content response message.	brad:intelligent_packaging:P KC-1b WR 15-000314
Association		ArtworkContentPieceOfArt	1*	The artwork content details for one or more pieces of art.	
Association	artworkContentDocumentRef erence	Ecom_DocumentReference	11	Provides the reference to the Artwork Content message in order to correlate to the trading partner's message for which this response is applicable.	brad:intelligent_packaging:P KC-1c WR 15-000314
Association	artworkContentRecipient	PartyReference	11	An entity receiving the artwork content.	brad:intelligent_packaging:P KC-4
Association	artworkContentSource	PartyReference	11	An entity providing the artwork content.	brad:intelligent_packaging:P KC-4
Attribute	artworkProjectIdentification	string	11	Name or number that identifies a work effort. This is typically an identifier for the project in an administrative system such as an MIS system, job tracking system, etc	brad:intelligent_packaging:P ROJ-1
Attribute	artworkProjectName	string	11	Descriptive name for the project.	brad:intelligent_packaging:P ROJ-2



# 4.3 Artwork Content Common (Components)

#### 4.3.1 Artwork Content Copy Element

#### **Class Diagram**



## **GDD** report

The content of the ArtworkContentCopyElement class, its structure and component definitions can be accessed in the Global Data Dictionary: <a href="http://apps.gs1.org/GDD/bms/Version3">http://apps.gs1.org/GDD/bms/Version3</a> 4/Pages/bieDetails.aspx?semanticURN=urn:gs1:gdd:bie:ArtworkContentCopyElement

Content	Attribute / Role	Datatype /Secondary class	Multiplicity	Definition	Requirements
ArtworkContentCopyEl ement				Unique piece of textual information that goes on a piece of art.	
Association		ArtworkContentResp onseStatus	01	Information on modifications made to the copy element by the artwork content recipient.	brad:intelligent_packaging:CPE- 15,CPE-16
Association	textContent	XHTML	11	The textual content to be included in the piece of art, including formatting details.	brad:intelligent_packaging:CPE- 1a,CPE-1b,CPE-1d,CPE-1e

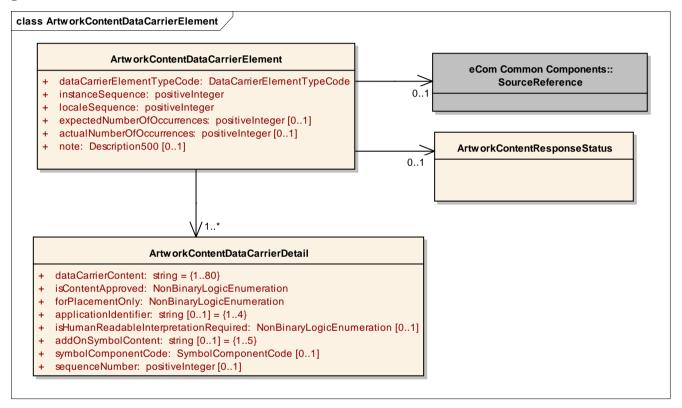
_					Altework content and Response
Content	Attribute / Role	Datatype /Secondary class	Multiplicity	Definition	Requirements
Association		SourceReference	01	Reference to the external system that is the source of the copy element content.	brad:intelligent_packaging:CPE- 10,CPE-11
Attribute	actualNumberOfOccurr ences	positiveInteger	01	Indicates the number of times the data carrier element was actually used within the domain of a specific template (i.e. within a piece of art or within a structured copy element template).	brad:intelligent_packaging:CPE- 13
Attribute	copyElementTypeCode	CopyElementTypeCo de	11	Code specifying the type or copy element. For example: BRAND_NAME.	brad:intelligent_packaging:CPE- 2, CPE-3
Attribute	expectedNumberOfOcc urrences	positiveInteger	01	Indicates the number of times the copy element is expected to be used within the domain of a specific template (i.e. within a piece of art or within a structured copy element template).	brad:intelligent_packaging:CPE- 12
Attribute	forPlacementOnly	NonBinaryLogicEnu meration	11	Indicator specifying whether the content provided is to be used only to validate the placement, sizing, etc., and is not the content that will be included in the final product.	brad:intelligent_packaging:CPE-8
Attribute	instanceSequence	positiveInteger	11	Unique identifier for each occurrence of a copy element of the same type and locale. Differentiates the elements of the same type and locale within the same Piece of art or Structured Content.	brad:intelligent_packaging:CPE-4
Attribute	isContentApproved	NonBinaryLogicEnu meration	11	Indicator specifying whether the copy content has been approved by the content source.	brad:intelligent_packaging:CPE-7
Attribute	localeSequence	nonNegativeInteger	11	Sequence number referencing the locale of the copy element.	brad:intelligent_packaging:CPE- 9 WR 15-000212



Content	Attribute / Role	Datatype /Secondary class	Multiplicity	Definition	Requirements
Attribute	note	Description500	01	Free text used to convey information that is not processed by applications. Only meant to present the information to a user as on a screen, in a browser, etc.	
Attribute	optionSequence	positiveInteger	01	Unique identifier for each option within a copy element of the same type, instance, and locale.	brad:intelligent_packaging:CPE- 5
Attribute	prioritySequence	positiveInteger	01	Specifies the selection sequence of content that is destined for the same element type, instance, and locale. The lower the number, the higher the priority. For instance, 1 is 'top priority', followed by 2, 3,etc.	brad:intelligent_packaging:CPE-6



#### 4.3.2 Artwork Content Data Carrier Element





The content of the ArtworkContentDataCarrierElement class, its structure and component definitions can be accessed in the Global Data Dictionary: <a href="http://apps.gs1.org/GDD/bms/Version3">http://apps.gs1.org/GDD/bms/Version3</a> 4/Pages/bieDetails.aspx?semanticURN=urn:gs1:gdd:bie:ArtworkContentDataCarrierElement

Content	Attribute / Role	Datatype /Secondary class	Multiplicity	Definition	Requirements
ArtworkContentDataCarrierDetai				Information used to create (part of) a specific data carrier symbol in a piece of art.	
Attribute	dataCarrierContent	string	11	Data to be encoded in the symbol.	brad:intelligent_packag ing:DCD-1
Attribute	isContentApproved	NonBinaryLogicEnumer ation	11	Indicator specifying whether the copy content has been approved by the content source.	brad:intelligent_packag ing:DCD-7
Attribute	forPlacementOnly	NonBinaryLogicEnumer ation	11	Indicator specifying whether the content provided is to be used only to validate the placement, sizing, etc., and is not the content that will be included in the final product.	brad:intelligent_packag ing:DCD-6
Attribute	applicationIdentifier	string	01	The field of two or more characters at the beginning of a series of elements that uniquely defines its format and meaning. When used, the AI should be encoded in the symbol in front of the Data Carrier Content data.	brad:intelligent_packag ing:DCD-4
Attribute	isHumanReadableInter pretationRequired	NonBinaryLogicEnumer ation	01	Indicator specifying whether the data carrier content is to be included in the human readable interpretation portion of the symbol.	brad:intelligent_packag ing:DCD-2

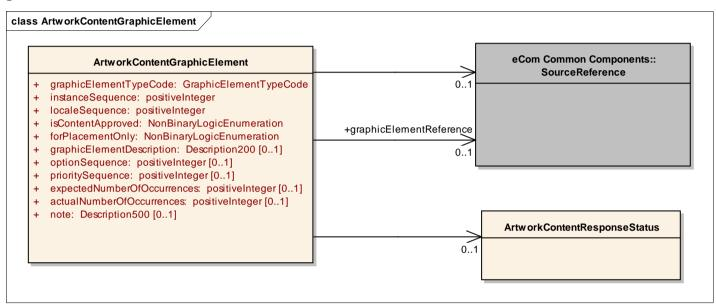
Content	Attribute / Role	Datatype /Secondary class	Multiplicity	Definition	Requirements
Attribute	addOnSymbolContent	string	01	Data to be encoded in a symbol supplementary to the main bar code. For example, information that is contained in a two-digit or five-digit add-on symbol to the right of the main bar code	brad:intelligent_packag ing:DCD-3
Attribute	symbolComponentCod e	SymbolComponentCod e	01	Code specifying which component of a composite symbol is to be applied. For example: LINEAR_COMPONENT.	brad:intelligent_packag ing:DCD-5
Attribute	sequenceNumber	positiveInteger	01	A unique number used to indicate the order in which the data carrier details are to be presented.	
ArtworkContentDataCarrierE lement				Information used to create a machine readable data carrier in a piece of art.	
Association		ArtworkContentRespon seStatus	01	Information on modifications made to the data carrier element by the artwork content recipient.	brad:intelligent_packag ing:DCE-7,DCE-8
Association		SourceReference	01	Reference to the external system that is the source of the data carrier element content.	brad:intelligent_packag ing:DCE-4,DCE-5
Association		ArtworkContentDataCa rrierDetail	1*	Information used to create specific data carrier symbols in a piece of art.	brad:intelligent_packag ing:DCE-10,DCE-11
Attribute	dataCarrierElementTyp eCode	DataCarrierElementTyp eCode	11	Code specifying the type of data carrier element. For example: GS1_DATABAR_STACKED.	brad:intelligent_packag ing:DCE-1

Content	Attribute / Role	Datatype /Secondary class	Multiplicity	Definition	Requirements
Attribute	instanceSequence	positiveInteger	11	Unique identifier for each occurrence of a data carrier element of the same type and locale. Differentiates the elements of the same type and locale within the same Piece of art or Structured Content.	brad:intelligent_packag ing:DCE-2
Attribute	localeSequence	positiveInteger	11	Sequence number referencing the locale of the data carrier element.	brad:intelligent_packag ing:DCE-3
Attribute	expectedNumberOfOcc urrences	positiveInteger	01	Indicates the number of times the data carrier element is expected to be used within the domain of a specific template (i.e. within a piece of art or within a structured copy element template).	brad:intelligent_packag ing:DCE-6A
Attribute	actualNumberOfOccurr ences	positiveInteger	01	Indicates the number of times the data carrier element was actually used within the domain of a specific template (i.e. within a piece of art or within a structured copy element template)	brad:intelligent_packag ing:DCE-6B
Attribute	note	Description500	01	Free text used to convey information that is not processed by applications. Only meant to present the information to a user as on a screen, in a browser, etc.	brad:intelligent_packag ing:DCE-9



## 4.3.3 Artwork Content Graphic Element

#### **Class diagram**



#### **GDD** report

The content of the ArtworkContentGraphicElement class, its structure and component definitions can be accessed in the Global Data Dictionary: http://apps.gs1.org/GDD/bms/Version3 4/Pages/bieDetails.aspx?semanticURN=urn:gs1:gdd:bie:ArtworkContentGraphicElement

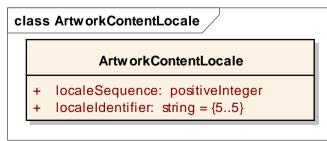
Content	Attribute / Role	Datatype /Secondary class	Multiplicity	Definition	Requirements
ArtworkContentGraphicElem ent				Information on an individual graphic, such as symbol or icon, that is to be included on a piece of art.	
Association		SourceReference	01	Reference to the external system that is the source of the graphic element content.	brad:intelligent_packaging :GRE-6,GRE-7,GRE-8,GRE- 9

Content	Attribute / Role	Datatype /Secondary class	Multiplicity	Definition	Requirements
Association	graphicElementReferen ce	SourceReference	01	Designates the graphic element, such as a brand logo or recycle symbol that will be included on a piece of art.	brad:intelligent_packaging :GRE-1, GRE-2
Association		ArtworkContentRes ponseStatus	01	Information on modifications made to the graphic element by the artwork content recipient.	brad:intelligent_packaging :GRE-17,GRE-18
Attribute	graphicElementTypeCo de	GraphicElementTyp eCode	11	Code specifying the type of graphic element. For example: RECYCLE_SYMBOL.	brad:intelligent_packaging :GRE-3
Attribute	instanceSequence	positiveInteger	11	Unique identifier for each occurrence of a graphic element of the same type and locale. Differentiates the elements of the same type and locale within the same Piece of art or Structured Content.	brad:intelligent_packaging :GRE-4
Attribute	localeSequence	positiveInteger	11	Sequence number referencing the locale of the graphic element.	brad:intelligent_packaging :GRE-5
Attribute	isContentApproved	NonBinaryLogicEnu meration	11	Indicator specifying whether the copy content has been approved by the content source.	brad:intelligent_packaging :GRE-11
Attribute	forPlacementOnly	NonBinaryLogicEnu meration	11	Indicator specifying whether the content provided is to be used only to validate the placement, sizing, etc., and is not the content that will be included in the final product.	brad:intelligent_packaging :GRE-12
Attribute	graphicElementDescript ion	Description200	01	Text describing the type of graphic element (e.g. recycle symbol).	brad:intelligent_packaging :GRE-10
Attribute	optionSequence	positiveInteger	01	Unique identifier for each option within a graphic element of the same type, instance, and locale.	brad:intelligent_packaging :GRE-15



		Artwork Content and Response - Arti	work content and response		
Content	Attribute / Role	Datatype /Secondary class	Multiplicity	Definition	Requirements
Attribute	prioritySequence	positiveInteger	01	Specifies the selection sequence of content that is destined for the same element type, instance, and locale. The lower the number, the higher the priority. For instance, 1 is 'top priority', followed by 2, 3,etc.	brad:intelligent_packaging :CPE-6
Attribute	expectedNumberOfOcc urrences	positiveInteger	01	Indicates the number of times the graphic element is expected to be used within the domain of a specific template (i.e. within a piece of art or within a structured copy element template).	brad:intelligent_packaging :GRE-13
Attribute	actualNumberOfOccurre nces	positiveInteger	01	Indicates the number of times the graphic element was actually used within the domain of a specific template (i.e. within a piece of art or within a structured copy element template).	brad:intelligent_packaging :GRE-14
Attribute	note	Description500	01	Free text used to convey information that is not processed by applications. Only meant to present the information to a user as on a screen, in a browser, etc.	brad:intelligent_packaging :GRE-19

#### 4.3.4 Artwork Content Locale



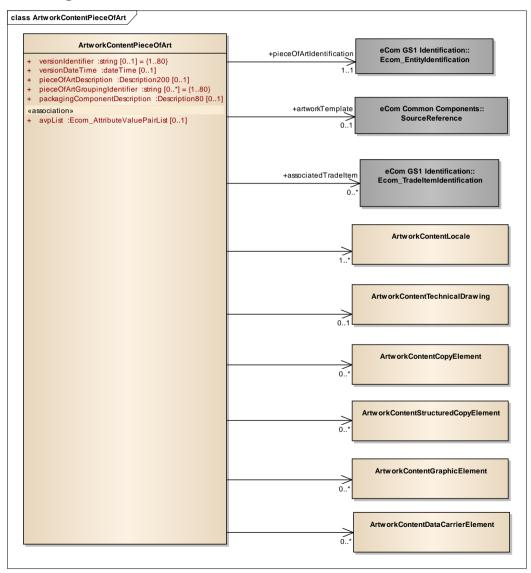


The content of the ArtworkContentLocale class, its structure and component definitions can be accessed in the Global Data Dictionary: <a href="http://apps.gs1.org/GDD/bms/Version3">http://apps.gs1.org/GDD/bms/Version3</a> 4/Pages/bieDetails.aspx?semanticURN=urn:gs1:gdd:bie:ArtworkContentLocale

Content	Attribute / Role	Datatype /Secondary class	Multiplicit y	Definition	Requirements
ArtworkContentLocale				Information on the locale (i.e. language and region) and prioritization of the locale for artwork content appearing on a Piece of Art.	
Attribute	localeSequence	positiveInteger	11	Prioritizes the locales used on a piece of art.	brad:intelligent_packaging:P OAC-7
Attribute	localeIdentifier	string	11	Identifier specifying a language within a country or region, for example en-US.	brad:intelligent_packaging:P OAC-7



#### 4.3.5 Artwork Content Piece Of Art





The content of the ArtworkContentPieceOfArt class, its structure and component definitions can be accessed in the Global Data Dictionary: <a href="http://apps.gs1.org/GDD/bms/Version3\_4/Pages/bieDetails.aspx?semanticURN=urn:gs1:gdd:bie:ArtworkContentPieceOfArt">http://apps.gs1.org/GDD/bms/Version3\_4/Pages/bieDetails.aspx?semanticURN=urn:gs1:gdd:bie:ArtworkContentPieceOfArt</a>

Content	Attribute / Role	Datatype /Secondary class	Multiplicity	Definition	Requirements
ArtworkContentPieceOfA rt				Aggregation of all the elements, including copy elements, structured copy elements, graphic elements, technical drawings, and data carriers, that when associated with graphic design, results in a piece of art.	
Association		ArtworkContentStru cturedCopyElement	0*	Structured copy elements contained within the piece of art.	brad:intelligent_pa ckaging:POAC-10
Association		ArtworkContentDat aCarrierElement	0*	Data carrier elements contained within the piece of art.	brad:intelligent_pa ckaging:POAC-12
Association	artworkTemplat e	SourceReference	01	Unique identification of an Artwork Template for a given Piece of Art.	brad:intelligent_pa ckaging:POAC-4
Association		ArtworkContentGra phicElement	0*	Graphic elements contained within the piece of art.	brad:intelligent_pa ckaging:POAC-11
Association	associatedTrade Item	Ecom_TradeItemId entification	0*	The identification of the Trade Item(s) to which a Piece of art Content is associated.	brad:intelligent_pa ckaging:POAC-5 WR 15-000314
Association	pieceOfArtIdenti fication	Ecom_EntityIdentifi cation	11	Unique identification of a single piece of art.	brad:intelligent_pa ckaging:POAC-1 WR 15-000314
Association		ArtworkContentLoc ale	1*	The locales (i.e. language and region) to be supported on the Piece of Art.	brad:intelligent_pa ckaging:POAC-7
Association		ArtworkContentTec hnicalDrawing	01	The technical drawing to be referenced for this piece of art.	brad:intelligent_pa ckaging:POAC-13
Association		ArtworkContentCop yElement	0*	Copy elements contained within the piece of art.	brad:intelligent_pa ckaging:POAC-9
Attribute	versionIdentifier	string	01	Number or string identifying the version of the artwork content for the Piece of Art.	brad:intelligent_pa ckaging:POAC-2a
Attribute	versionDateTim e	dateTime	01	Date and time identifying the version of the artwork content for the Piece of Art.	brad:intelligent_pa ckaging:POAC-2b
Attribute	avpList	Ecom_AttributeValu ePairList	01	Temporary attributes introduced between minor versions.	



The work contains and Response The work contains and Res					
Content	Attribute / Role	Datatype /Secondary class	Multiplicity	Definition	Requirements
Attribute	pieceOfArtDescr iption	Description200	01	A human-readable descriptive name of the piece of art. For example: Front label for a 14 oz product.	brad:intelligent_pa ckaging:POAC-3
Attribute	pieceOfArtGrou pingIdentifier	string	0*	An identifier to group multiple pieces of art into a customer/consumer saleable item. For example, front label and back label would have the same grouping identifier.	brad:intelligent_pa ckaging:POAC-6
Attribute	packagingComp onentDescriptio n	Description80	01	Describes the physical item that will be printed. For example, front label, back label, overwrap, flexible bag, metal can, etc.	brad:intelligent_pa ckaging:POAC-8

# 4.3.6 Artwork Content Response Status

# **Class diagram**

# class ArtworkContentResponseStatus

## ArtworkContentResponseStatus

- + changedByRecipient: boolean
- + changeReason: Description80 [0..1]

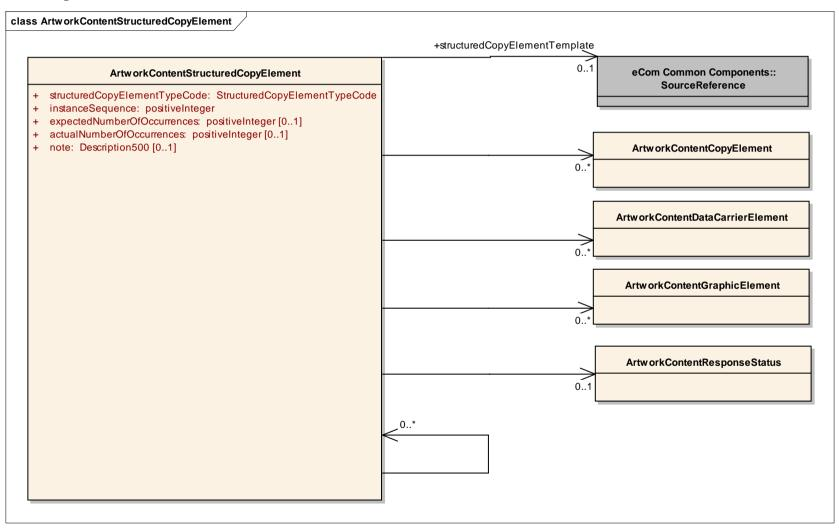


The content of the ArtworkContentResponseStatus class, its structure and component definitions can be accessed in the Global Data Dictionary: <a href="http://apps.gs1.org/GDD/bms/Version3\_4/Pages/bieDetails.aspx?semanticURN=urn:gs1:gdd:bie:ArtworkContentResponseStatus">http://apps.gs1.org/GDD/bms/Version3\_4/Pages/bieDetails.aspx?semanticURN=urn:gs1:gdd:bie:ArtworkContentResponseStatus</a>

Content	Attribute / Role	Datatype /Secondary class	Multiplicity	Definition	Requirements
ArtworkContentResponseStatus				Information on modifications made by the artwork content recipient.	
Attribute	changedByRecipient	boolean	11	Indicates if the Content Recipient has modified the data received from a source.	
Attribute	changeReason	Description80	01	Textual explanation describing why information in a particular element of the response message is different from information received.	



# 4.3.7 Artwork Content Structured Copy Element





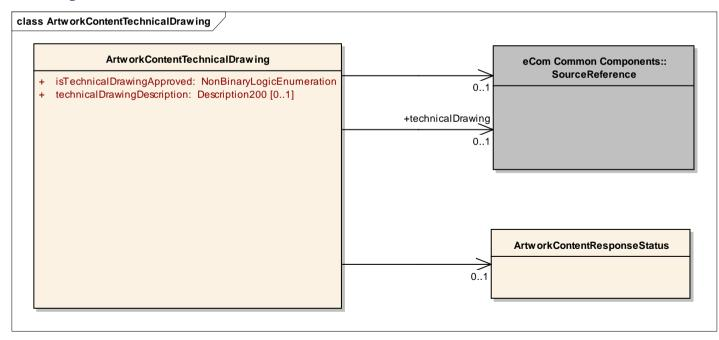
The content of the ArtworkContentStructuredCopyElement class, its structure and component definitions can be accessed in the Global Data Dictionary: <a href="http://apps.gs1.org/GDD/bms/Version3\_4/Pages/bieDetails.aspx?semanticURN=urn:gs1:gdd:bie:ArtworkContentStructuredCopyElement">http://apps.gs1.org/GDD/bms/Version3\_4/Pages/bieDetails.aspx?semanticURN=urn:gs1:gdd:bie:ArtworkContentStructuredCopyElement</a>

Content	Attribute / Role	Datatype /Secondary class	Multiplicity	Definition	Requirements
ArtworkContent StructuredCopy Element				Information, to be included on a piece of art that is highly structured (typically in a table format) and may be regulated (e.g. Nutrition Facts).	
Association	structuredCopyElementTempl ate	SourceReference	01	Reference to the template to be used to format the structured copy element.	brad:intelligent_packagin g:SCE-3
Association		ArtworkContentStruct uredCopyElement	0*	Structured copy elements contained within the structured copy element.	brad:intelligent_packagin g:SCE-9
Association		ArtworkContentRespo nseStatus	01	Information on modifications made to the structured copy element by the artwork content recipient.	
Association		ArtworkContentGraph icElement	0*	Graphic elements contained within the structured copy element.	brad:intelligent_packagin g:SCE-12
Association		ArtworkContentCopyE lement	0*	Copy elements contained within the structured copy element.	brad:intelligent_packagin g:SCE-10
Association		ArtworkContentDataC arrierElement	0*	Data carrier elements contained within the structured copy element.	brad:intelligent_packagin g:SCE-11
Attribute	structuredCopyElementTypeC ode	StructuredCopyEleme ntTypeCode	11	Code specifying the type of structured copy element. For example: NUTRITION_FACTS.	brad:intelligent_packagin g:SCE-1
Attribute	instanceSequence	positiveInteger	11	Unique identifier for each occurrence of a structured copy element of the same type. Differentiates the elements of the same type and locale within the same Piece of art or Structured Content.	brad:intelligent_packagin g:SCE-2
Attribute	expectedNumberOfOccurrence s	positiveInteger	01	Indicates the number of times the structured copy element is expected to be used within the domain of a specific template (i.e. within a piece of art or within another structured copy element template).	brad:intelligent_packagin g:SCE-4



Content	Attribute / Role	Datatype /Secondary class	Multiplicity	Definition	Requirements
Attribute	actualNumberOfOccurrences	positiveInteger	01	Indicates the number of times the structured copy element was actually used within the domain of a specific template (i.e. within a piece of art or within another structured copy element template).	brad:intelligent_packagin g:SCE-5
Attribute	note	Description500	01	Free text used to convey information that is not processed by applications. Only meant to present the information to a user as on a screen, in a browser, etc.	brad:intelligent_packagin g:SCE-6

## 4.3.8 ArtworkContentTechnicalDrawing





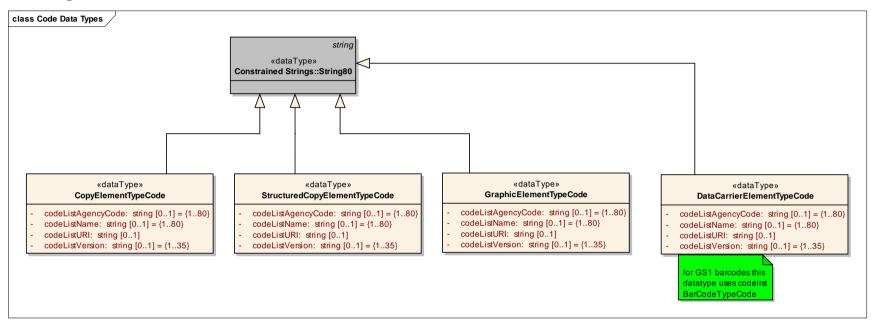
The content of the ArtworkContentTechnicalDrawing class, its structure and component definitions can be accessed in the Global Data Dictionary: <a href="http://apps.gs1.org/GDD/bms/Version3\_4/Pages/bieDetails.aspx?semanticURN=urn:gs1:gdd:bie:ArtworkContentTechnicalDrawing">http://apps.gs1.org/GDD/bms/Version3\_4/Pages/bieDetails.aspx?semanticURN=urn:gs1:gdd:bie:ArtworkContentTechnicalDrawing</a>

Content	Attribute / Role	Datatype /Secondary class	Multiplicity	Definition	Requirements
ArtworkContentTechnicalDra wing				The 2D shape upon which artwork content will be placed. Used as a reference in placing the artwork content. The technical drawing is used as the basis to show the shape of the package/label and influences the position, size and orientation (e.g. 90 degree angle) of artwork template containers into which copy content will be placed.	
Association	technicalDrawing	SourceReference	01	Designates the file or other source that contains an image of the technical drawing.	brad:intelligent_packaging: TLD-1, TLD-5
Association		SourceReference	01	Reference to the external system that is the source of the technical drawing, for example the unique key of a database record.	brad:intelligent_packaging: TLD-2, TLD-3, TLD-6, TLD- 7
Association		ArtworkContentRes ponseStatus	01	Information on modifications made to the technical drawing by the artwork content recipient.	brad:intelligent_packaging: TLD-9, TLD-10
Attribute	isTechnicalDrawingApp roved	NonBinaryLogicEnu meration	11	Indicator specifying whether the technical drawing has been approved by the content source.	brad:intelligent_packaging: TLD-8
Attribute	technicalDrawingDescr iption	Description200	01	Textual information to describe what the technical drawing represents. For example: neck label, body label, 1 liter bottle.	brad:intelligent_packaging: TLD-4



## 4.3.9 Code Data Types

#### **Class diagram**



#### **GDD** report

Content	Attribute / Role	Datatype /Secondary class	Multi plicity	Definition	Requirements
CopyElementTypeCode				Code specifying a copy element type. Allowed code values are specified in GS1 Code List CopyElementTypeCode. Code values originating from other code lists may also be used, in that case the agency and code list name should be communicated as additional information.	
Generalization		String80			

Content	Attribute / Role	Datatype /Secondary class	Multi plicity	Definition	Requirements
Attribute	codeListAgencyCode	string	01	A code representing the agency which manages the applied code list. Allowed code values are specified in GS1 Code List ResponsibleAgencyCode.	
Attribute	codeListName	string	01	The name of the code list which provides the code value.	
Attribute	codeListURI	string	01	The Unique Resource Identifier (URI) of the code list which provides the code value.	
Attribute	codeListVersion	string	01	The version of the applied code list.	
DataCarrierElementTypeCode				Code specifying a data carrier element type. The GS1 Code List BarcodeTypeCode contains values that may be applied. Code values originating from other code lists may also be used. In all cases the agency and code list name should be communicated as additional information.	
Generalization		String80			
Attribute	codeListAgencyCode	string	01	A code representing the agency which manages the applied code list. Allowed code values are specified in GS1 Code List ResponsibleAgencyCode.	
Attribute	codeListName	string	01	The name of the code list which provides the code value.	
Attribute	codeListURI	string	01	The Unique Resource Identifier (URI) of the code list which provides the code value.	
Attribute	codeListVersion	string	01	The version of the applied code list.	
GraphicElementTypeCode				Code specifying a graphic element type. Allowed code values are specified in GS1 Code List GraphicElementTypeCode. Code values originating from other code lists may also be used, in that case the agency and code list name should be communicated as additional information.	
Generalization		String80			

Content	Attribute / Role	Datatype /Secondary class	Multi plicity	Definition	Requirements
Attribute	codeListAgencyCode	string	01	A code representing the agency which manages the applied code list. Allowed code values are specified in GS1 Code List ResponsibleAgencyCode.	
Attribute	codeListName	string	01	The name of the code list which provides the code value.	
Attribute	codeListURI	string	01	The Unique Resource Identifier (URI) of the code list which provides the code value.	
Attribute	codeListVersion	string	01	The version of the applied code list.	
StructuredCopyElementTypeC ode				Code specifying a structured copy element type. Allowed code values are specified in GS1 Code List StructuredCopyElementTypeCode. Code values originating from other code lists may also be used, in that case the agency and code list name should be communicated as additional information.	
Generalization		String80			
Attribute	codeListAgencyCode	string	01	A code representing the agency which manages the applied code list. Allowed code values are specified in GS1 Code List ResponsibleAgencyCode.	
Attribute	codeListName	string	01	The name of the code list which provides the code value.	
Attribute	codeListURI	string	01	The Unique Resource Identifier (URI) of the code list which provides the code value.	
Attribute	codeListVersion	string	01	The version of the applied code list.	



**Note:** Reference Shared Common Library Business Message (BMS) Release 3.6 and eCom Domain Common Library Business Message (BMS) Release 3.6 for all common information.



# 4.4 Enumerations (message specific)

### 4.4.1 NonBinaryLogicEnumeration

Code	Code Description
FALSE	Negative value.
NOT_APPLICABLE	A statement that an affirmative or negative response is not required for the attribute.
TRUE	Affirmative value.
UNSPECIFIED	Value not stated.

### 4.5 Code List

Class	Codelist	GDD Link
ArtworkContentCopyEle ment	CopyElementTypeCode	http://apps.gs1.org/GDD/Pages/clDetails.aspx?semantic URN=urn:gs1:gdd:cl:CopyElementTypeCode
ArtworkContentDataCar rierDetail	SymbolComponentCode	http://apps.gs1.org/GDD/Pages/clDetails.aspx?semantic URN=urn:gs1:gdd:cl:SymbolComponentCode
ArtworkContentDataCar rierElement	DataCarrierElementTypeCode	http://apps.gs1.org/GDD/Pages/clDetails.aspx?semantic URN=urn:gs1:gdd:cl:DataCarrierElementTypeCode
ArtworkContentGraphicE lement	GraphicElementTypeCode	http://apps.gs1.org/GDD/Pages/clDetails.aspx?semantic URN=urn:gs1:gdd:cl:GraphicElementTypeCode
ArtworkContentStructur edCopyElement	StructuredCopyElementTypeCode	http://apps.gs1.org/GDD/Pages/clDetails.aspx?semantic URN=urn:gs1:gdd:cl:StructuredCopyElementTypeCode



**Note:** Refer to the Global Data Dictionary (GDD) for the code values.



# 5 Business Message Examples

### **5.1** Example **1**

This is an example of the Artwork Content message. It is a full message containing at least one occurrence of all entities. Production messages will typically contain multiple occurrences of many of the elements such as copy elements, graphic elements, etc.

### Message example 1

Attribute	Value
ArtworkContent	
creationDateTime	2010-11-30T22:00:00
documentStatusCode	ORIGINAL
documentActionCode	ADD
documentStructureVersion	3.0.1
artworkProjectIdentification	PROJ_1
artworkProjectName	Lovely Hair Holiday Promotion
EntityIdentification (+artworkContentIdentification)	
entityIdentification	Pack_Content1
PartyReference (+artworkContentSource)	
gln	1234567890128
partyName	Manufacturer A
PartyReference (+artworkContentRecipient)	
gln	9998881234564
partyName	Artwork Studio X
ArtworkContentPieceOfArt	
versionIdentifier	1
versionDateTime	2010-11-29T09:00:00
pieceOfArtDescription	Front label for 14oz bottle
pieceOfArtGroupingIdentifier	ProjectID_WaveName
packagingComponentDescription	Brown Box
EntityIdentification (+pieceOfArtIdentification)	
entityIdentification	ABC123
Partyldentification (+contentOwner)	
gln	1234567890128
SourceReference (+artworkTemplate)	
referenceldentifier	TEMPLATE567
TradeltemIdentification (+associatedTradeltem)	
gtin	04567898919198
ArtworkContentLocale	
localeSequence	1
localeldentifier	en-US



Attribute	Value
ArtworkContentTechnicalDrawing	
isTechnicalDrawingApproved	True
SourceReference (+technicalDrawing)	
referenceURI	file://mfr/file1
SourceReference	
sourceName	CMS1
referenceldentifier	FIELD_A
versionIdentifier	VERSION_A
versionDateTime	2010-12-21T00:00:00
ArtworkContentCopyElement	
copyElementTypeCode	MARKETING_COPY (codeListURI = urn:gs1:gdd:cl:CopyElementTypeCode)
instanceSequence	1
localeSequence	1
isContentApproved	True
forPlacementOnly	False
expectedNumberOfOccurrences	1
XHTML (+textContent)	
	  Makes hair shinier
SourceReference	
sourceName	CMS1
referenceIdentifier	FIELD_A
ArtworkContentStructuredCopyElement	
structuredCopyElementTypeCode	NUTRITION_FACTS (codeListURI = urn:gs1:gdd:cl:StructuredCopyElementTyp eCode)
instanceSequence	1
expectedNumberOfOccurrences	1
SourceReference (+structuredCopyElementTemplate)	
referenceldentifier	US Standard Vertical Format
ArtworkContentCopyElement (within ArtworkContentStructuredCopyElement	
copyElementTypeCode	ENERPF_NUTRIENT_VALUE (codeListURI = urn:gs1:gdd:cl:CopyElementTypeCode)
instanceSequence	1
localeSequence	1
isContentApproved	True
forPlacementOnly	False
expectedNumberOfOccurrences	1



Attribute	Value
XHTML (+textContent)	
	<body>25</body>
SourceReference	
sourceName	CMS1
referenceldentifier	FIELD9
ArtworkContentCopyElement (within ArtworkContentStructuredCopyElement)	
copyElementTypeCode	ENERNUTRIENT_VALUE (codeListURI = urn:gs1:gdd:cl:CopyElementTypeCode)
instanceSequence	1
localeSequence	1
isContentApproved	True
forPlacementOnly	False
expectedNumberOfOccurrences	1
XHTML (+textContent)	
	<body>5</body>
SourceReference	
sourceName	CMS1
referenceldentifier	FIELD10
ArtworkContentGraphicElement	
graphicElementTypeCode	RECYCLE_SYMBOL (codeListURI = urn:gs1:gdd:cl:GraphicElementTypeCode)
instanceSequence	1
localeSequence	1
isContentApproved	TRUE
forPlacementOnly	FALSE
expectedNumberOfOccurrences	1
SourceReference (+graphicElementReference)	
referenceURI	http://domain/symbol1.html
SourceReference	
sourceName	CMS1
referenceldentifier	FIELD_A
versionIdentifier	A123
ArtworkContentDataCarrierElement	
dataCarrierElementTypeCode	EAN-13 (codeListURI = urn:gs1:gdd:cl:BarCodeTypeCode)
instanceSequence	1
localeSequence	1
expectedNumberOfOccurrences	1
SourceReference	
sourceName	CMS1



Attribute	Value
referenceIdentifier	FIELD_A
ArtworkContentDataCarrierDetail	
dataCarrierContent	4512345678906
isContentApproved	TRUE
forPlacementOnly	FALSE
isHumanReadableInterpretationRequired	TRUE

### 5.2 Example 2

This is an example of the Atrwork Content Response message. It is a full message containing at least one occurrence of all entities. Production messages will typically contain multiple occurrences of many of the elements such as copy elements, graphic elements, etc.

### Message example 2

Attribute	Value
ArtworkContentResponse	
creationDateTime	2010-12-01T11:00:00
documentStatusCode	ORIGINAL
documentActionCode	ADD
documentStructureVersion	3.0.1
artworkProjectIdentification	PROJ_1
artworkProjectName	Lovely Hair Holiday Promotion
EntityIdentification (+artworkContentResponseIdentification)	
entityIdentification	Pack_Content_Response1
PartyReference (+artworkContentSource)	
gln	1234567890128
partyName	Manufacturer A
PartyReference (+artworkContentRecipient)	
gln	9998881234564
partyName	Artwork Studio X
DocumentReference (+artworkContentDocumentReference)	
entityIdentification	Pack_Content1
ArtworkContentPieceOfArt	
versionIdentifier	1
versionDateTime	2010-11-29T09:00:00
pieceOfArtDescription	Front label for 14oz bottle
pieceOfArtGroupingIdentifier	ProjectID_WaveName
packagingComponentDescription	Brown Box
EntityIdentification (+pieceOfArtIdentification)	
entityIdentification	ABC123
Partyldentification (+contentOwner)	



Attribute	Value
gln	1234567890128
SourceReference (+artworkTemplate)	
referenceldentifier	TEMPLATE567
TradeltemIdentification (+associatedTradeltem)	
gtin	04567898919198
ArtworkContentLocale	
localeSequence	1
localeldentifier	en-US
ArtworkContentTechnicalDrawing	
isTechnicalDrawingApproved	True
SourceReference (+technicalDrawing)	
referenceURI	file://mfr/file1
SourceReference	
sourceName	CMS1
referenceldentifier	FIELD_A
versionIdentifier	VERSION_A
versionDateTime	2010-12-21T00:00:00
ArtworkContentCopyElement	
copyElementTypeCode	MARKETING_COPY (codeListURI = urn:gs1:gdd:cl:CopyElementTypeCode)
instanceSequence	1
localeSequence	1
isContentApproved	True
forPlacementOnly	False
expectedNumberOfOccurrences	1
XHTML (+textContent)	
	 <body> Makes hair shinier</body>
SourceReference	
sourceName	CMS1
referenceldentifier	FIELD_A
ArtworkContentResponseStatus	
changedByRecipient	false
ArtworkContentStructuredCopyElement	
structuredCopyElementTypeCode	NUTRITION_FACTS (codeListURI = urn:gs1:gdd:cl:StructuredCopyElementTyp eCode)
instanceSequence	1
expectedNumberOfOccurrences	1
SourceReference (+structuredCopyElementTemplate)	



Attribute	Value
referenceldentifier	US Standard Vertical Format
ArtworkContentCopyElement (within ArtworkContentStructuredCopyElement)	
copyElementTypeCode	ENERPF_NUTRIENT_VALUE (codeListURI = urn:gs1:gdd:cl:CopyElementTypeCode)
instanceSequence	1
localeSequence	1
isContentApproved	True
forPlacementOnly	False
expectedNumberOfOccurrences	1
XHTML (+textContent)	
	<body>25</body>
SourceReference	
sourceName	CMS1
referenceldentifier	FIELD9
ArtworkContentResponseStatus	
changedByRecipient	false
ArtworkContentCopyElement (within ArtworkContentStructuredCopyElement	
copyElementTypeCode	ENERNUTRIENT_VALUE (codeListURI = urn:gs1:gdd:cl:CopyElementTypeCode)
instanceSequence	1
localeSequence	1
isContentApproved	True
forPlacementOnly	False
expectedNumberOfOccurrences	1
XHTML (+textContent)	
	<body>5</body>
SourceReference	
sourceName	CMS1
referenceldentifier	FIELD10
ArtworkContentResponseStatus	
changedByRecipient	False
ArtworkContentGraphicElement	
graphicElementTypeCode	RECYCLE_SYMBOL (codeListURI = urn:gs1:gdd:cl:GraphicElementTypeCode)
instanceSequence	1
localeSequence	1
isContentApproved	TRUE
forPlacementOnly	FALSE



Attribute	Value
expectedNumberOfOccurrences	1
SourceReference (+graphicElementReference)	
referenceURI	http://domain/symbol1B.html
SourceReference	
sourceName	CMS1
referenceldentifier	FIELD_A
versionIdentifier	A123
ArtworkContentResponseStatus	
changedByRecipient	True
changeReason	Changed the source reference, used Symbol1B instead of Symbol1.
ArtworkContentDataCarrierElement	
dataCarrierElementTypeCode	EAN-13 (codeListURI = urn:gs1:gdd:cl:BarCodeTypeCode)
instanceSequence	1
localeSequence	1
expectedNumberOfOccurrences	1
SourceReference	
sourceName	CMS1
referenceldentifier	FIELD_A
ArtworkContentResponseStatus	
changedByRecipient	false
ArtworkContentDataCarrierDetail	
dataCarrierContent	4512345678906
isContentApproved	TRUE
forPlacementOnly	FALSE
isHumanReadableInterpretationRequired	TRUE



# 6 Implementation Considerations

### 6.1 User Guide

The Functional User Guide contains more information about the structure and content of the Artwork Content and Response message: <a href="http://www.gs1.org/docs/ecom/xml/3/3.4/eCom-Trade">http://www.gs1.org/docs/ecom/xml/3/3.4/eCom-Trade</a> messages.html#ArtworkContentandResponse

### **6.2** Message Specific Considerations

### 6.2.1 Association between XML Content and Artwork Templates

Artwork Studios in collaboration with Manufacturers may develop an 'artwork template' to facilitate the process of matching the elements of the XML messaging contents to various locations on one or multiple piece(s) of art. To maximize the effectiveness of this process the best practice is to align artwork templates between manufacturers and artwork studios before the XML content is sent to be used in combination with the template to produce a unique piece of artwork.

When creating the artwork template, the Artwork Studio will identify each location where a copy element, table, graphic element or data carrier will be placed. Each of these locations will be "tagged" with information that matches the information in the XML message. Using this method, the "tagged locations" on the artwork template become placeholders for specific parts of the content that resides in XML messages. Use of these "tagged locations" is similar to the concept of "relative references". This allows information from one or more XML messages to automatically flow into the appropriate locations on the artwork template, allowing for reuse of the artwork template to create multiple pieces of art. It also allows the Artwork Studio the flexibility to change the location of content on the artwork template if necessary to accommodate space constraints, visual appeal, etc...



**Note:** It is assumed that collaboration between the Manufacturer and the Artwork Studio will need to occur when changes to the artwork template are identified. For example, if the Manufacturer wants a piece-of-art to have 2 copy elements in different languages concatenated into 1 location instead of appearing in 2 separate locations (top-left for "English", bottom-right for "Spanish), the Manufacturer should contact the Artwork Studio to discuss changes to be made to the Artwork Template.

### **Attributes used for Matching XML content to Artwork Template**

To enable the process of matching the XML content to "tagged locations" on the Artwork Template, three primary attributes and one secondary attribute are used in combination to establish and maintain the link between template placeholders and the manufacturer supplied content.

### **Primary Attributes**

■ **Type** - "Type" describes the logical meaning of a specific object or text. For example, a copy element could be a "marketing claim" or a "brand name".

The same copy element of a given type could appear in multiple locations on a single piece of art. For example, the brand name which could appear at the top and bottom of the piece of art.

In addition, there may be multiple occurrences of the same type of object or text statement on a single piece of art. For example, there may be two marketing claims – the first marketing claim indicates that the product "makes hair shinier" while the second marketing claim indicates "made out of 50% recycled materials". Both are of type "Marketing Claim" and will appear on a single piece of art, but in two separate locations.

■ Locale Sequence – the "Locale Sequence" is a numeric representing the region and language for the element. The locale sequence is a variable allowing a manufacturer to repurpose an artwork template to cover many languages. For example, the number '1' may represent the "English" language in the "US" region, while the number '2' may represent the "Spanish" language in the "US" region. (Note: The relationship between the sequence number and the language/region is defined in the piece-of-art content level of the XML message).



As an example, where content with the same logical meaning will appear in different languages (e.g. English = "makes hair shinier"; Spanish = "hace que el pelo más brillante"), on two different pieces of art, in the same location. In these cases, the locale sequence is used in combination with the Type and Instance attributes to match the XML content to the specific location on the artwork template for a specific piece of art.

■ **Instance** – In case the type and locale sequence do not uniquely identify the content for a given Piece of Art, the instance number is used. To ensure that there is consistent use of this attribute, the instance is defined as mandatory in the XML messaging.

For example, if there are two different claims on one piece-of-art, where the type and locale sequence are the same, a unique instance number must be assigned to each claim.

### **Secondary Attribute**

■ **Choice** – in some cases, a manufacturer may want to offer the Artwork Studio multiple options of content to choose from. For example, the manufacturer may have a long version of a marketing claim (e.g. "makes hair shiny, silky, and more manageable"), but they may also have a short version (e.g. "makes hair shiny") that can be used when space on the piece of art is limited. In these cases, the manufacturer will send the same Type, Locale Sequence, and Instance, but will send different option numbers for the long and short versions of the marketing claim. For each of the content options, the manufacturer can optionally indicate the priority of using one option over others.

### 6.2.2 Artwork Content Response ("aka Roundtrip")

The Artwork Content Recipient will send an Artwork Content Response message to the Artwork Content Source, containing information that allows the manufacturer to verify their intentions have been met. The manufacturer uses the response to identify and process exceptions.

The Artwork Content Response will include version and version date/time to indicate whether content has changed, and an identifier indicating that the content submitted by the manufacturer has been changed by the supplier. The response will also include a count of the number of times an element (e.g. copy element, structured copy, etc..) actually appears on a piece-of-art (number of occurrences).

Refer to the appropriate section of these implementation considerations for additional details

### Reconciliation

When the Artwork Content Source receives the response message, they will perform a reconciliation process which includes the following steps:

- (1) Compare the content in the response message to the content in their (content management) systems
- (2) Review the artwork to verify that it is visually acceptable

Below is an overview of the proposed reconciliation process, with additional details in the swim-lane diagram which depicts who is working on particular steps and whether the step is included in the process of the exchange of messages identified in this BMS or if the step is being handled in a separate process.

If the content source is satisfied that the artwork and the content are complete, correct, and they do not have any additional changes, they will notify the Content Recipient that the artwork is considered 'final'. This 'final' notification is typically done as part of a broader workflow process between the Trading Partners using existing processes and systems, not as part of the XML messaging described in this BMS.

If the content source determines that a change must be made to the content for any reason, they will update the content in their systems and resend the packaging content, starting an iterative process that continues until the content source is satisfied that the artwork is final. The attributes of version and version date/time will help trading partners manage this process.

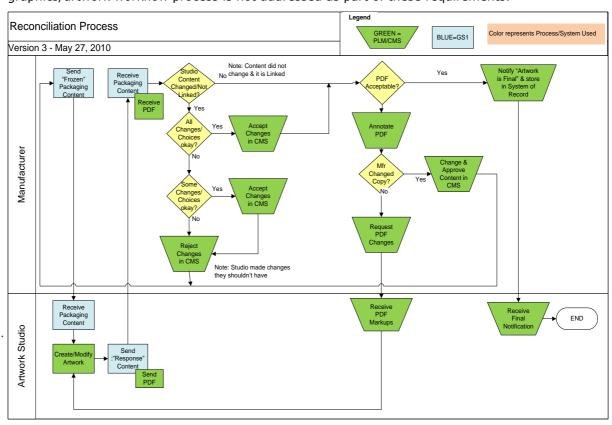
Also note that when the content source receives the response message, it may be the case that the Content Recipient made changes to the content. If the content source agrees that the modified content is acceptable, they will update their content management systems to reflect the change. A



subsequent XML message to the Content Recipient is not necessary unless there are changes to other elements in a piece of art. When all changes are acceptable, the content source will send the Content Recipient a notification of final acceptance of the artwork and content outside of the XML messaging process. (Note: the process of exchanging packaging content can be just one of the steps in a broader content management workflow. With the exchange and approval of artwork being part of a broader workflow and outside of the scope of XML messaging, it was decided that the final approval is also outside of the scope of this messaging).

The use cases for these processes are defined in Section 8 of this document.

Note that the exchange of messages as described in this requirements document will address the exchange of the packaging content (which includes references to graphic elements) but not the exchange of the actual graphics or artwork file. It is expected that the workflow process to exchange graphics or artwork files is occurring in parallel or prior to the exchange of messages. This graphics/artwork workflow process is not addressed as part of these requirements.



### **6.3** Attribute or Element Specific Considerations

### 6.3.1 Copy Element Rich Text

The overall formatting and/or presentation of the content on a piece-of-art is typically defined as part of a style guide. In general, the layout, formatting and presentation of the content is dictated by the artwork (template), not by the XML message. However, within a given copy element, there can be text content that will appear on a product label which consists of specific words, sentences, or paragraphs that require a different style of formatting from the overall content as determined by the artwork template.

To support identification of these format changes, there is a need to identify 'anchor points' or 'tags' within the text which will indicate where a controlled style change should occur. These anchor points are included in the copy element content sent in the Artwork Content and Artwork Content Response messages.

Within this standard, a specific set of anchor point names are defined to enable interoperability between the Manufacturer, the Artwork Studio, and software solution providers supporting the



standard. These include 'bold', 'italic', 'underline', and 'paragraph'. While these anchor point names imply a specific format option, the Artwork Studio should still refer to the manufacturer provided style guide for specific presentation requirements (e.g. font size, font color, etc..), font weight to for bolding.



**Note:** Only standard anchor point names of 'bold', 'italic', 'underline' and 'paragraph' will be supported; other tag names that may typically be used for formatting in HTML XHTML or other similar markup languages will not be supported.

While the 'standard' anchor point names are expected to be used universally by trading partners, additional anchor point or tag names may also be defined using any name which is agreed to by the Manufacturer and the Artwork Studio. For example, an anchor point named 'small\_print' could be defined and sent in the Artwork Content message, where the Manufacturer has defined the specific presentation requirements for 'small\_print' in the style guide provided to the Artwork Studio.

### 6.3.2 Extensions

During development of the BRAD there was significant discussion regarding the use of "Private Extensions" within the standard. The decision was made that for the initial release, extensions can be used only as an addition to the end of each document; extensions will not be allowed for each of the elements (i.e. copy element, structured copy element, etc...). The rationale for this decision was based on the principle of maintaining a high degree of interoperability by limiting the number of variations or "flavours" of the standard.

In addition to this it will be possible to apply custom code values for types of copy elements, structured copy elements, graphic elements and data carrier elements. This further enhances the flexibility of the standard.

### 6.3.3 Graphic Elements

Piece(s) of Art may include graphic symbols which exist as an object or file that can be stored and accessed via many methods. While the requirements indicate that the following attributes are optional to allow for various use cases, at least one of these attributes must be populated:

- Graphic Element Identification
- Graphic Element Uniform Resource

The use case scenarios on which this rule is based include:

Use of Graphic Element Identification

A manufacturer may include only a name or some identifier for a symbol in an XML message, and provide the symbol file to the Artwork Studio with that given name/identifier. This assumes that the manufacturer and the artwork studio have agreed on standard names or identifiers for each of the graphic elements or have access to a shard system where the identifiers and visual appearance of the graphic elements is defined. The particular method used to establish such shared 'dictionary' of graphic elements each having a unique name of identifier is outside the scope of this BMS

Use of Graphic Element Uniform Resource

The manufacturer may include the Uniform Resource Identifier as a reference to a library or repository or website that contains the graphic element object which may be hosted by the manufacturer, artwork studio, or another agency.

The URI information in the message may be extracted from a field associated with a given piece of art in the manufacturer's system of record, or the URI information may be stored in a separate location and extracted 'on the fly' during the assembly of the XML message.

### 6.3.4 Locale & Locale Sequence

The relationship between a "Locale Sequence" number and "Locale" is defined in the Piece-of-Art Content (POAC) section of the message. As described in the requirements, the "Locale" represents a country and language. An example would be 'en-US' representing English in the United States.



When multiple languages appear on a single piece of art, the Locale Sequence number is significant to identifying in which sequences languages appear on a piece-of-art. The numbering should be assigned in order of how the languages appear on the piece-of-art, with the lowest number being the first language. For example, locale sequence=1 means this is the first or primary language used on the piece-of-art. For subsequent sequencing, assign higher numbers. For example, locale sequence=2, locale sequence=3, etc..

This is especially important in relation to "Inline Translations" where the manufacturer has the expectation that the Artwork Studio will concatenate multiple copy elements containing different languages into a single location on a single piece-of-art.

To allow repurposing of artwork templates to cover many languages, the locale must be associated with a locale sequence which will be a variable that is used in each of the elements (e.g. copy element, structured copy element, etc...).

### Example 1:

#### POAC:

Locale en-US = Locale Sequence "1"

### **Copy Element:**

Locale Sequence 1 ← this means that in this example, this copy element is in English.

If the manufacturer decides to change the main language in this Piece-of-Art, or to have another Piece-of-Art for the same product with a different language, the Locale Sequence "1" could be set to a different main language, such as Spanish in the United States ('es-US') as shown below.

#### Example 2:

#### POAC:

Locale es-US = Locale Sequence "1"

### **Copy Element:**

Locale Sequence 1 ← this means that in this example, this copy element is in Spanish

### 6.3.5 Piece of art Identification

Manufacturers today may have various schemes for uniquely identifying a Piece of art within their organization. For example, a manufacturer may uniquely identify a Piece of art based on the Project number or name, along with a unique identifier for the specific piece of art. .

To support a global standard that enables the Content Recipient of the Pieces of art and the Artwork Content message to uniquely identify each Piece of art from a manufacturer, it is recommended that manufacturers assign one unique identifier to be known as the "Piece of art Identification".

For some manufacturers, this may require concatenation of various data fields. In the example above, this means that the manufacturer should concatenate Project Number with the Piece of art identifier to develop the "Piece of art Identification" that would appear in the packaging content message. While we are recommending a best practice to include the Piece of art Identification on the Piece of art, the actual method to obtain this unique identifier may vary depending on the trading partners. .

### **6.3.6** Source & Source Reference Attributes

Manufacturers who use a content management (e.g. Oracle, SAP, etc..) may have unique identifiers within their database or CMS for each piece of content that will appear on a piece-of-art. There are two attributes in the message standards, "Source" and "Source Reference", which can be used to identify the manufacturer's database and the identifier or key within that database where the content for an element (e.g. copy element, graphics element) is stored.

To allow manufacturers to easily match packaging content response information and/or research exceptions between the response and the manufacturer's database, the Artwork Studio should return this information in the packaging response message.

It is recommended that the Source and Source Reference attributes only be used for Manufacturer information.



### 6.3.7 Use of "Comment" Attribute

To develop artwork today, manufacturers and artwork studios have followed a number of different processes which typically involved the exchange of excel or word files, paper documents, and phone calls. When developing this standard there were some questions on whether to include "comment" or "free text" fields to allow trading partners the flexibility to include additional instructions or information that may be exchanged in style guides or templates today.

The main drawback of including comments is that it could cause confusion for the Artwork Studio, especially if the Manufacturer includes comments in the messaging that may influence the content itself or that are inconsistent with agreements previously made regarding the artwork template or that exist in a style guide.

The main benefit is to allow flexibility between the Manufacturer and the Artwork Studio to exchange additional information which is not defined by other requirements. This could in theory reduce the number of 'round-trips' (i.e. number of times content and response messages are exchanged) between the Manufacturer and the Artwork Studio.

The final decision was to include a comment field under these specific conditions:

- 1. Their implementation is optional and whether they will be used or not would be based on agreement between trading partners. In other words, the standard would not dictate that a receiving party must deal with them (but a manufacturer could).
- 2. Comments would be informational only and there would never be an expectation that any automated function would ever rely on a comment in any way to affect the content of the XML.

### 6.3.8 Use of 'For Placement Only" and "is Content Approved" Attributes

For each of the elements (i.e. copy element, structured copy element, etc...) in the packaging content message, there are two attributes which are used in conjunction to describe the use and state of the content provided.

### For Placement Only

This attribute is an indication of whether the content provided is to only be used to validate the placement, sizing, etc.,, for an element. For example, while a serial number would typically be printed as part of the print production process, the Manufacturer may send a "dummy" serial number to be used by the Artwork Studio just to determine whether or where the serial numbers will fit properly on the piece of art. This information is considered to be used "For Placement Only" and will not be included in the artwork proof that is sent to the print supplier.

#### **Is Content Approved**

This attribute identifies the state or status of the content for a given element (i.e. copy element, structured copy element, etc..) within the process lifecycle. For example, prior to final printing, the Manufacturer may have developed a marketing claim 'makes hair shinier and more manageable' that needs to be reviewed and approved by other internal departments. In some cases, the creation of the initial draft of the artwork may be created prior to the marketing claim being approved. In this case, the Manufacturer could send the "Is Content Approved" attribute value of "N" to indicate that the claim has not been approved which means that the Artwork Studio cannot use this information to produce final art.

### **Scenarios**

Below is a table with various scenarios describing how these attributes are used together:

Values	Usage Description
For Placement Only = "Y"  Is Content Approved = "Y"	The content is either in a non-printable state or is on a non-printable layer (for the final product) and can be made visible for proofing purposes (i.e. FPO) and the Manufacturer is not going to change the content (i.e. content is approved) so the Artwork Studio can consider this content to be finished.
	There is an assumption that the information which appears in the non-printable layer will be populated later, probably in production printing.



Values	Usage Description
For Placement Only = "Y" Is Content Approved = "N"	The Manufacturer has <u>not</u> approved the content, so the Artwork Studio <u>cannot</u> consider this piece of art finished. The Artwork Studio must wait for the Manufacturer to approve <u>all content</u> before the artwork can move to the next stage in the workflow.
	The content provided is either in a non-printable state or is on a non-printable layer (for the final product) and can be made visible for proofing purposes (i.e. FPO). For example, a batch number or a bar code that has a "dummy" number.
For Placement Only = "N" or blank Is Content Approved = "Y"	The Manufacturer has approved this content (is Approved) and the content provided appears in the printable layer to appear on the final product.
For Placement Only = "N" or blank Is Content Approved = "N"	The Manufacturer has <u>not</u> approved the content, so the Artwork Studio <u>cannot</u> consider this piece of art finished. The Artwork Studio must wait for the Manufacturer to approve <u>all content</u> before the artwork can move to the next stage in the workflow
	The content eventually provided by the Manufacturer should appear in the printable layer to appear on the final product.

#### 6.3.9 Use of "Number of Occurrences" Attributes

#### Occurrences of Content on a Piece of art

When Manufacturers and Artwork Studios collaborate to develop the artwork template, they will identify the locations for the copy content, data carriers, etc. Each location on the artwork template will be tagged as described above. When sending the packaging content message to the Artwork Studio, the Manufacturer will only send the information necessary to match the XML content to the tagged locations; they will *not* send any information that identifies a specific location.

The Manufacturer will assist the Artwork Studio in ensuring that specific copy appears in the number of locations on a piece of art that is expected, by sending the "Total Number of Expected Occurrences" for each element. This total corresponds to the number of times a single element (i.e. Copy Element, Structured Copy Element, etc...) of the same type, locale and instance will appear on a single piece of art.

When the Artwork Studio completes the development of the piece of art, they will send a response message to the Manufacturer which includes a "Total Number of Actual Occurrences". "Actual Occurrences" corresponds to the number of times a single element of the same type, locale and instance actually appears within the domain of a specific template. A template can refer to an artwork template for an entire Piece-of-Art or refer to a structured copy element template. The Manufacturer can then compare this information to their expected occurrences to more easily identify differences.



**Note:** The count of the number of occurrences on a template is also an indication of whether the element (copy element, graphic element, etc..) is 'linked' to a template. When the "Actual Occurrences" is 0, the element does not appear on the piece of art.

### Occurrences with "Choice" options

As described above, Manufacturers may send multiple options for the Artwork Studio to select from for a given element in the packaging content message. As the Artwork Studio develops the piece of art using the Artwork Template, they may determine that one or all of the options will be used.

When the Manufacturer sends the "Expected Number of Occurrences" each selected option should have the same number of occurrences, indicating how many times any <u>one</u> of the elements is expected to appear. For example, if there are two occurrences, there could be two uses of option 1, two uses of option 2, or one use of option 1 and 1 use of option 2. In all of these examples, the value of the "Expected Number of Occurrences" for the copy element is 2. In the response message, the "Actual Number of Occurrences" may differ from the "Expected Number of Occurrences". In the Response message for the unique combination of type, locale, and instance, the sum of the "Actual Number of Occurrences" across the applied options should equal the "Expected Number of Occurrences" associated with the copy element.



Below are examples with various scenarios.

### Example 1 - Artwork Studio selects 1 option

- The Manufacturer is expecting that the Marketing Claim will occur in 2 locations; the Manufacturer sends Total # of expected Occurrences = 2 for both options.
- In this example, there are 2 choices from which the Artwork Studio has selected one. The Artwork Studio indicates the Total # of actual occurrences = 2 for Option # 1.

Artwork Content		Artwork Content Response	
Attribute	Data	Attribute	Data
Туре	Marketing	Туре	Marketing
	Claim		Claim
Locale Sequence	1	Locale Sequence	1
Instance	1	Instance	1
Source	CMS1	Source	CMS1
Source Ref	FIELD_A	Source Ref	FIELD_A
Option	1	Option	1
Body	Makes hair	Body	Makes hair
	shinier.		shinier.
Total # of	2	Total # of expected	2
expected		Occurrences	
Occurrences			
		Total # of actual	2
		Occurrences	
Туре	Marketing	Туре	Marketing
	Claim		Claim
Locale Sequence	1	Locale Sequence	1
Instance	1	Instance	1
Source	CMS1	Source	CMS1
Source Ref	FIELD_B	Source Ref	FIELD_B
Option	2	Option	2
Body	Makes hair	Body	Makes hair
	shiny and silky.		shiny and silky.
Total # of	2	Total # of expected	2
expected		Occurrences	
Occurrences			
		Total # of actual	0
		Occurrences	



**Note:** The Artwork Studio could have also chosen option # 2, in which case the "Total # of Actual Occurrences" for option # 1 would be 0, and the "Total Number of Actual Occurrences" for option # 2 would be 2.

### Example 2 - Artwork Studio selects 2 options

- The Manufacturer is expecting that the Marketing Claim will occur in 2 locations; the Manufacturer sends Total # of expected Occurrences = 2 for both options.
- In this example, there are 2 options from which the Artwork Studio has selected both; each option will appear in 1 location on the piece of art. The Artwork Studio indicates the Total # of actual occurrences = 1 for option # 1 and for option # 2 (so the total # of occurrences across options = 2)

	Artwork Content	Artwork Content Response
--	-----------------	--------------------------



Attribute	Data	Attribute	Data
Туре	Marketing Claim	Туре	Marketing Claim
Locale Sequence	1	Locale Sequence	1
Instance	1	Instance	1
Source	CMS1	Source	CMS1
Source Ref	FIELD_A	Source Ref	FIELD_A
Option	1	Option	1
Body	Makes hair shinier.	Body	Makes hair shinier.
Total # of expected Occurrences	2	Total # of expected Occurrences	2
		Total # of actual Occurrences	1
Туре	Marketing Claim	Туре	Marketing Claim
Locale Sequence	1	Locale Sequence	1
Instance	1	Instance	1
Source	CMS1	Source	CMS1
Source Ref	FIELD_B	Source Ref	FIELD_B
Option	2	Option	2
Body	Makes hair shiny and silky.	Body	Makes hair shiny and silky.
Total # of expected Occurrences	2	Total # of expected Occurrences	2
		Total # of actual Occurrences	1

### **Occurrences with Structured Copy Elements**

Structured Copy Elements, or tables, can be described as 'sub-templates' to the overall artwork template. These 'sub-templates' may actually be defined and reused across multiple pieces-of-art or within multiple artwork templates.

When reuse is needed and structured copy elements are defined, Trading Partners must consider the scope of the domain for the template; that is, the attributes defined within the structured copy element should be considered unique and/or should be a count based only on their use within the structured copy element.

For example, suppose there is copy (e.g. "Percent calories") that could appear as both an individual copy element and as copy element within a structured copy element or table. When used as an attribute within the structured copy element, the "fully-qualified" name could be: "Identification\_Type\_Instance\_Percent\_Calories". This fully-qualified name differentiates this copy within the table from other copy which appears as an individual copy element within the overall artwork template.

Additionally, the scope for the "number of occurrences" attributes should also be within the domain of a given template. For example, if Percent calories appears within the structured copy element once, then the "expected number of occurrences" value at the structured copy element level should be '1', and the "expected number of occurrences" at the individual copy element level would also be '1'.

In other words, although the copy content may be the same for a copy element within a table as well as the individual copy element that appears elsewhere on the artwork template, the number of occurrences is specific to either the structured copy element or the overall artwork template.



### 6.3.10 Version and Version Date/Time

Two attributes, version and version date/time, may be used to help trading partners identify if content has changed. The following principles were followed when determining whether a version identifier and/or version date/time would be used:

- Version numbers are mandatory when more than 1 version can be valid at any given time. For example, more than 1 version of a recycle symbol could exist and be valid).
  - This applies to the Artwork Content, Graphic Element, where version is mandatory, and Technical Drawing, where version is optional.
- Date time stamps are used when only the latest version of a given item is valid. For example, only
  the latest version of a piece of art content is valid, so date/time stamp is used to uniquely identify
  the latest content.
  - This applies to the Artwork Content, Piece of Art Content, and Technical Drawing, where version date/time is mandatory and Graphic Element, where version date/time is optional.
- To avoid confusion if version date/time was different at individual elements and piece-of-art content, the decision was made to only have version date/time at the piece-of-art content level where it is mandatory.



**Note:** Version date/time is used at the Piece-of-Art Content level, and is not used for copy elements, structured copy elements, or data carriers. If any of these elements in the Piece-of-Art Content has changed, then the date/time for the Piece-of-Art Content should be updated.

### 6.4 Nutrient codes

The nutrient related copy element codes are constructed using a fixed part and a tag from the UN/INFOODS standard. The following three constructs are available:

- 1. "nutrientTypeCode"& NUTRIENT VALUE
- 2. "nutrientTypeCode"&\_NUTRIENT\_PDV
- 3. "nutrientTypeCode"&\_NUTRIENT\_PREFIX.

The table below provides the constructed codes for the most commonly used nutrients, including vitamins.

Code Value	Definition	
ENERNUTRIENT_VALUE	CALORIES The total amount of calories per serving. The string should represent an integer number. 5 calorie increments should be used up-to and including 50 calories and 10 calorie increments should be used above 50 calories. Examples: 0, 15, 45, 50, 100, 130	
ENERPF_NUTRIENT_VALUE	CALORIES_FROM_FAT A statement of the caloric content derived from total fat.	
?	CALORIES_FROM_SATURATED_FAT A statement of the caloric content derived from saturated fat.	
FAT_NUTRIENT_VALUE	(TOTAL_FAT_MEASURE) The quantitative amount by weight of fat in combination with an optional suffix. Examples: 0g, 0g*, 0.5g, 2mg, 250mg, 1g, 1g**	
FAT_NUTRIENT_PDV	(TOTAL_FAT_PDV) Defines the Percent daily value of the total fat based on a 2000 calorie diet, not including the percent sign. The text string should represent an integral decimal value. Examples: 0, 5, 12	
FASAT_NUTRIENT_VALUE	(SATURATED_FAT_MEASURE ) Measure of the number of grams of saturated fat in a serving defined as the sum of all fatty acids containing no double bonds	



Code Value	Definition	
FASAT_NUTRIENT_PDV	(SATURATED_FAT_PDV) Defines the Percent daily value of saturated fat based on a 2000 calorie diet, not including the percent sign. The text string should represent an integral decimal value. Examples: 0, 5, 12	
FATRN_NUTRIENT_VALUE	(TRANS_FAT ) A statement of the number of grams of trans fat in a serving, defined as the sum of all unsaturated fatty acids that contain one or more isolated (i.e., nonconjugated) double bonds in a trans configuration.	
FAPU_NUTRIENT_VALUE	(POLYUNSATURATED_FAT ) The amount of Polyunsaturated fat as a Regulated Nutrient. This element must be present if Monounsaturated Fat is present.	
?	(OMEGA3_POLYUNSATURATED ) The amount of Omega-3 Polyunsaturated Fat as a Regulated Nutrient. This nutrient is used on Canadian nutrition facts labels and should not be declared on US nutrition facts labels.	
?	(OMEGA6_POLYUNSATURATED) The amount of Omega-3 Polyunsaturated Fat as a Regulated Nutrient. This nutrient is used on Canadian nutrition facts labels and should not be declared on US nutrition facts labels.	
FAMS_NUTRIENT_VALUE	MONOUNSATURATED_FAT The amount of Monounsaturated fat as a Regulated Nutrient. This element must be present if Polyunsaturated Fat is present.	
CHOLNUTRIENT_PREFIX	CHOLESTEROL_LESS_THAN_PREFIX An optional prefix string that should be printed before the quantitative amount by weight of the nutrient using a prefix text that is allowed by the relevant CFR. Examples: Contains less than, less than, &It	
CHOLNUTRIENT_VALUE	CHOLESTEROL_MEASURE Measure of the cholesterol content in a serving expressed in milligrams to the nearest 5-milligram increment.	
CHOLNUTRIENT_PDV	CHOLESTEROL_PDV Defines the Percent daily value of cholesterol content based on a 2000 calorie diet, not including the percent sign. The text string should represent an integral decimal value. Examples: 0, 5, 12	
NA_NUTRIENT_VALUE	SODIUM_MEASURE Measure of the number of milligrams of sodium in a specified serving of food expressed as zero when the serving contains less than 5 milligrams of sodium	
NA_NUTRIENT_PDV	SODIUM_PDV Defines the Percent daily value of sodium based on a 2000 calorie diet, not including the percent sign. The text string should represent an integral decimal value. Examples: 0, 5, 12	
K_NUTRIENT_VALUE	POTASSIUM_MEASURE Measure of the number of milligrams of potassium in a specified serving of food	
K_NUTRIENT_PDV	POTASSIUM_PDV Defines the Percent daily value of potassium based on a 2000 calorie diet, not including the percent sign. The text string should represent an integral decimal value. Examples: 0, 5, 12	
CHONUTRIENT_PREFIX	TOTAL_CARBOHYDRATE_LESS_THAN_PREFIX A prefix string that should be printed before the quantitative amount by weight of the total carbohydrates using a prefix text that is allowed by the relevant CFR. Examples: Contains less than, less than, &It	
CHONUTRIENT_VALUE	TOTAL_CARBOHYDRATE_MEASURE Measure of the number of grams of total carbohydrate in a serving expressed to the nearest gram.	



	Artwork Content and Response - Artwork Content and Response	
Code Value	Definition	
CHONUTRIENT_PDV	TOTAL_CARBOHYDRATE_PDV Defines the Percent daily value of total carbohydrates based on a 2000 calorie diet, not including the percent sign. The text string should represent an integral decimal value. Examples: 0, 5, 12	
FIBTSW_NUTRIENT_PREFIX	DIETARY_FIBER_LESS_THAN_PREFIX A prefix string that should be printed before the quantitative amount by weight of the dietary fiber using a prefix text that is allowed by the relevant CFR. Examples: Contains less than, less than, <	
FIBTSW_NUTRIENT_VALUE	DIETARY_FIBER_MEASURE Measure of the number of grams of total dietary fiber in a serving, indented and expressed to the nearest gram	
FIBTSW_NUTRIENT_PDV	DIETARY_FIBER_PDV Defines the Percent daily value of dietary fiber based on a 2000 calorie diet, not including the percent sign. The text string should represent an integral decimal value. Examples: 0, 5, 12	
FIBSOL_NUTRIENT_PREFIX	SOLUBLE_FIBER_LESS_THAN_PREFIX A prefix string that should be printed before the quantitative amount by weight of soluble fiber using a prefix text that is allowed by the relevant CFR. Examples: Contains less than, less than, <	
FIBSOL_NUTRIENT_VALUE	SOLUBLE_FIBER Measure of the number of grams of soluble dietary fiber in a serving expressed to the nearest gram.	
FIBINS_NUTRIENT_PREFIX	INSOLUBLE_FIBER_LESS_THAN_PREFIX A prefix string that should be printed before the quantitative amount by weight of the insoluble fiber using a prefix text that is allowed by the relevant CFR. Examples: Contains less than, less than, <	
FIBINS_NUTRIENT_VALUE	INSOLUBLE_FIBER Measure of the number of grams of insoluble dietary fiber in a expressed to the nearest gram.	
SUGARNUTRIENT_PREFIX	SUGARS_LESS_THAN_PREFIX A prefix string that should be printed before the quantitative amount by weight of the sugars using a prefix text that is allowed by the relevant CFR. Examples: Contains less than, less than, <	
SUGARNUTRIENT_VALUE	SUGARS Measure of the number of grams of sugars in a serving expressed to the nearest gram. Sugars shall be defined as the sum of all free mono- and disaccharides (such as glucose, fructose, lactose, and sucrose).	
POLYL_NUTRIENT_PREFIX	SUGAR_ALCOHOL_LESS_THAN_PREFIX A prefix string that should be printed before the quantitative amount by weight of the sugars using a prefix text that is allowed by the relevant CFR. Examples: Contains less than, less than, <	
POLYL_NUTRIENT_VALUE	SUGAR_ALCOHOL Measure of the number of grams of sugar alcohols expressed to the nearest gram. For nutrition labeling purposes, sugar alcohols are defined as the sum of saccharide derivatives in which a hydroxyl group replaces a ketone or aldehyde group and whose use in the food is listed by FDA (e.g., mannitol or xylitol) or is generally recognized as safe (e.g., sorbitol). In lieu of the term "sugar alcohol," the name of the specific sugar alcohol (e.g., "xylitol") present in the food may be used in the nutrition label provided that only one sugar alcohol is present in the food.	
STARCHNUTRIENT_VALUE	STARCH Represents the amount of starch. This nutrient is used on Canadian nutrition facts labels and should not be declared on US nutrition facts labels.	
CHO-O_NUTRIENT_PREFIX (GS1 code)	OTHER_CARBOHYDRATE_LESS_THAN_PREFIX A prefix string that should be printed before the quantitative amount by weight of the other carbohydrates using a prefix text that is allowed by the relevant CFR. Examples: Contains less than, less than, <	



	Artwork Content and Response - Artwork Content and Response
Code Value	Definition
CHO-O_NUTRIENT_VALUE (GS1 code)	OTHER_CARBOHYDRATE Measure of the number of grams of other carbohydrates. Other carbohydrates are defined as the difference between total carbohydrate and the sum of dietary fiber, sugars, and sugar alcohol, except that if sugar alcohol is not declared (even if present), it shall be defined as the difference between total carbohydrate and the sum of dietary fiber and sugars.
PRONUTRIENT_PREFIX	PROTEIN_LESS_THAN_PREFIX A prefix string that should be printed before the quantitative amount by weight of the protein using a prefix text that is allowed by the relevant CFR. Examples: Contains less than, less than, <
PRONUTRIENT_VALUE	PROTEIN_MEASURE Measure of the number of grams of protein in a serving, expressed to the nearest gram.
PRONUTRIENT_PDV	PROTEIN_PDV Percent daily value of the nutrient based on a 2000 calorie diet, not including the percent sign. The text string should represent an integral decimal value. In some cases (e.g. for Protein) declaration of the percent daily value may be optional and the PDV element may then be omitted. Examples: 0, 5, 12
Vitamins references:	
VITANUTRIENT_PDV	VITAMIN_A_PDV Percent daily value of Vitamin A based on a 2000 calorie diet, not including the percent sign. Vitamin A is retinol. Carotene compounds (found, for example, in egg yolk, butter and cream) are gradually converted by the body to vitamin A (retinol). A form of vitamin A called retinal is responsible for transmitting light sensation in the retina of the eye.
VITCNUTRIENT_PDV	VITAMIN_C_PDV Percent daily value of Vitamin C based on a 2000 calorie diet, not including the percent sign. Vitamin C is an essential nutrient found mainly in fruits and vegetables. The body requires vitamin C to form and maintain bones, blood vessels, and skin.
CA_NUTRIENT_PDV	CALCIUM_PDV Percent daily value of Calcium based on a 2000 calorie diet, not including the percent sign. Calcium is a mineral found mainly in the hard part of bones, where it is stored.
FE_NUTRIENT_PDV	IRON_PDV Percent daily value of iron based on a 2000 calorie diet, not including the percent sign. Iron is an essential mineral. Iron is necessary for the transport of oxygen (via hemoglobin in red blood cells) and for oxidation by cells (via cytochrome). Deficiency of iron is a common cause of anemia .
VITDNUTRIENT_PDV	VITAMIN_D_PDV Percent daily value of Vitamin D based on a 2000 calorie diet, not including the percent sign.Vitamin D is a steroid vitamin which promotes the intestinal absorption and metabolism of calcium and phosphorus.
VITENUTRIENT_PDV	VITAMIN_E_PDV Percent daily value of Vitamin E based on a 2000 calorie diet, not including the percent sign. Alphatocopherol, an antioxidant vitamin which binds oxygen free radicals that can cause tissue damage. Deficiency of vitamin E can lead to anemia . Vitamin E may play a possible role in preventing heart disease and cancer of the lung and prostate .
VITK_NUTRIENT_PDV	VITAMIN_K_PDV Percent daily value of Vitamin K based on a 2000 calorie diet, not including the percent sign. Vitamin K is one of two naturally occurring fat-soluble vitamins (vitamin K1 and vitamin K2) needed for the clotting of blood because of an essential role in the production of prothrombin (a clotting factor). The term vitamin A may also refer to a synthetic compound that is closely related chemically to the natural vitamins K1 and K2 and has similar biological activity



Code Value	Definition
THIA_NUTRIENT_PDV	THIAMIN_PDV Percent daily value of Thiamin based on a 2000 calorie diet, not including the percent sign. Thiamin is a vitamin, C12H17ClN4OS, of the vitamin B complex, found in meat, yeast, and the bran coat of grains, and necessary for carbohydrate metabolism and normal neural activity. Also called vitamin B1
RIBF_NUTRIENT_PDV	RIBOFLAVIN_PDV Percent daily value of riboflavin based on a 2000 calorie diet, not including the percent sign. Riboflavin is an orange-yellow crystalline compound, C17H20N4O6, the principal growth-promoting factor in the vitamin B complex, naturally occurring in milk, leafy vegetables, fresh meat, and egg yolks. Also called lactoflavin, vitamin B2
NIA_NUTRIENT_PDV	NIACIN_PDV Percent daily value of niacin based on a 2000 calorie diet, not including the percent sign. Niacin is a white crystalline acid, C5H4NCOOH that is a component of the vitamin B complex found in meat, wheat germ, dairy products, and yeast and is used to treat and prevent pellagra. Also called nicotinic acid.
VITB6NUTRIENT_PDV	VITAMIN_B6_PDV Percent daily value of vitamin B6 based on a 2000 calorie diet, not including the percent sign. A group of closely related chemical compounds with related names pyridoxine, pyridoxal and pyridoxamine that are transformed within the body to yet another form of vitamin B6, pyridoxal phosphate that acts as a coenzyme.
FOLNUTRIENT_PDV	FOLATE_PDV Percent daily value of folate based on a 2000 calorie diet, not including the percent sign. Folate is a folic acid, one of the B vitamins that is a key factor in the synthesis (the making) of nucleic acid (DNA and RNA).
VITB12_NUTRIENT_PDV	VITAMIN_B12_PDV Percent daily value of vitamin B12 based on a 2000 calorie diet, not including the percent sign. Vitamin B12 is a vitamin important for the normal formation of red blood cells and the health of the nerve tissues.
BIOT_NUTRIENT_PDV	BIOTIN_PDV Percent daily value of biotin based on a 2000 calorie diet, not including the percent sign. Biotin is a A colorless crystalline vitamin, C10H16N2O3S, of the vitamin B complex, essential for the activity of many enzyme systems and found in large quantities in liver, egg yolk, milk, and yeast
PANTAC_NUTRIENT_PDV	PANTOTHENICACID_PDV Percent daily value of pantothenic acid based on a 2000 calorie diet, not including the percent sign. Pantothenic acid is a yellow oily acid, C9H17NO5, belonging to and found widely in plant and animal tissues.
P_NUTRIENT_PDV	PHOSPHORUS_PDV Percent daily value of phosphorus based on a 2000 calorie diet, not including the percent sign. Phosphorus is an essential element in the diet and a major component of bone. Phosphorus is also found in the blood, muscles, nerves, and teeth. It is a component of adenosine triphosphate (ATP), the primary energy source in the body.
ID_NUTRIENT_PDV	IODINE_PDV Percent daily value of iodine based on a 2000 calorie diet, not including the percent sign. Iodine is an essential element in the diet used by the thyroid gland to make thyroid hormones. The two most important thyroid hormones are thyroxine (T4) and triiodothyronine (T3). Thyroxine (T4) has four iodine molecules attached to its structure, while triiodothyronine (T3) has three iodine molecules attached to it.



0.1.11	Artwork Content and Response - Artwork Content and Response
Code Value	Definition
MG_NUTRIENT_PDV	MAGNESIUM_PDV Percent daily value of magnesium based on a 2000 calorie diet, not including the percent sign. Magnesium is a mineral involved in many processes in the body including nerve signaling, the building of healthy bones, and normal muscle contraction. About 350 enzymes are known to depend on magnesium.
ZN_NUTRIENT_PDV	ZINC_PDV Percent daily value of zinc based on a 2000 calorie diet, not including the percent sign. Zinc is a mineral essential to the body that is a constituent of many enzymes that permit chemical reactions to proceed at normal rates. It is involved in the manufacture of protein (protein synthesis) and in cell division. Zinc is also a constituent of insulin, and is concerned with the sense of smell.
SE_NUTRIENT_PDV	SELENIUM_PDV Percent daily value of selenium based on a 2000 calorie diet, not including the percent sign. Selenium is an essential trace mineral that functions largely in the form of proteins, called selenoproteins, which act as enzymes and help prevent damage to cells in the body by oxidants in the environment or those produced by normal metabolism.
CU_NUTRIENT_PDV	COPPER_PDV Percent daily value of copper based on a 2000 calorie diet, not including the percent sign. Copper is involved in the synthesis of hemoglobin, which carries oxygen in the blood. It is also involved with the production of collagen and noradrenalin. It is a blood antioxidant and prevents polyunsaturated fats from going rancid. It is part of many enzymes that either break down or build tissue, in healing processes, and in protein metabolism.
MN_NUTRIENT_PDV	MANGANESE_PDV Percent daily value of manganese based on a 2000 calorie diet, not including the percent sign. Manganese is a trace mineral that has many other functions, including sex hormone production, healthy nerves and brain functioning, the immune system, and the formation of blood.
CR_NUTRIENT_PDV	CHROMIUM_PDV Percent daily value of chronium based on a 2000 calorie diet, not including the percent sign. Chromium is an essential trace element for animals and man which is part of carbohydrate metabolism, being part of glucose tolerance factor (GTF) with niacin and amino acids. It stimulates enzymes that metabolize glucose for energy and synthesize fatty acids and cholesterol. It supports insulin's ability to process excessive amounts of glucose, and may be involved with the synthesis of protein.
MO_NUTRIENT_PDV	MOLYBDENUM_PDV Percent daily value of molybdenum based on a 2000 calorie diet, not including the percent sign.  Molybdenum is part of two enzymes involved in electron transport - xanthine oxidase and aldehyde oxidase. The first enzyme helps move liver reserves and is involved in changing iron to the ferric form. The second enzyme is involved in the oxidation of fats. Molybdenum is also involved with copper and nitrogen metabolism, normal cellular function, and making urine.
CLD_NUTRIENT_PDV	CHLORIDE_PDV Percent daily value of chloride based on a 2000 calorie diet, not including the percent sign. Chloride is a major mineral that is necessary for your stomach to make digestive juices and that helps keep your body fluids in balance. Chloride is found in the fluid surrounding all the cells in your body.



## 7 Summary of Changes

Any change in the GS1 standards is done based on the Work Request (WR) submitted by the GS1 User Companies or Member Organisations. All Work Requests are documented in the Work Request system available on the GS1 website: <a href="http://wr.gs1.org">http://wr.gs1.org</a>. The system is accessible to registered users. New visitors need to register first, to be able to access it. WRs can be searched by the number referenced in tables below, see: Search Work Requests. The number starts with the two last digits of the year when it was submitted, followed by the consecutive number within that year.



Note: WRs submitted earlier than February 2012 should be searched in Old Change Requests.


### 7.1 BMS Release 3.0.1

First release of this standard.

### **7.2** BMS Release **3.1**

No work requests. Indirect changes due to upgrade to new Shared and eCom Common libraries.

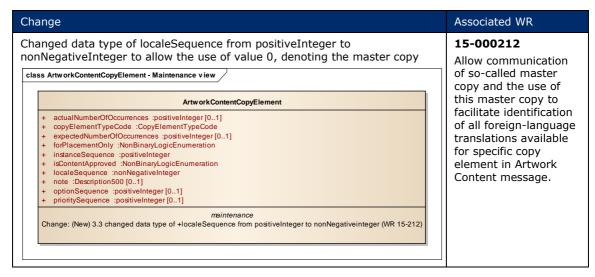
### 7.3 BMS Release 3.2






# Change Associated WR 14-000110 class ArtworkContentPieceOfArt - maintenance view Add Attribute Value Pair at the root, line item **ArtworkContentPieceOfArt** and sub line item levels versionIdentifier: string [0..1] = {1..80} versionDateTime: dateTime [0..1] pieceOfArtDescription: Description200 [0..1] pieceOfArtGroupingIdentifier: string [0..\*] = {1..80} packagingComponentDescription: Description80 [0..1] «association» + avpList: Ecom\_AttributeValuePairList [0..1] maintenance Change: (Verified) 3.2 added +avpList (WR 14-110)


### 7.4 BMS Release 3.3











### 7.5 BMS Release 3.4

No work requests. Indirect changes due to upgrade to new Shared and eCom Common libraries.

### **7.6** BMS Release **3.5**

No work requests. Indirect changes due to upgrade to new Shared and eCom Common libraries.

### 7.7 BMS Release 3.5.1

No work requests. Indirect changes due to upgrade to new Shared and eCom Common libraries.

### 7.8 BMS Release 3.6

No work requests. Indirect changes due to upgrade to new Shared and eCom Common libraries.

# 8 Appendices

Not Applicable

# 9 Acknowledgements

The following is a list of individuals (and their companies) who participated in the creation, review and approval of this BMS.



### 9.1 Work Group

Function	Name	Company / organisation	
co-chair	Ed McLeod	Procter & Gamble Co.	
co-chair	Gary Russell	Phototype	
participant	Neil Abney	Procter & Gamble Co.	
participant	Julian Backhouse	Eastman Kodak	
participant	Keith Beckelheimer	Phototype	
participant	Jenny Betz	The Kroger Company	
participant	Sameer Bhasin	Independent Marketing Alliance	
participant	Christian Blaise	bleuprocess	
participant	Scott Brown	GS1 US	
participant	Jean-Christophe CALMEJANE	fluid-e (FIDE SAS)	
participant	Steve Carter	Phototype	
participant	Mia Chu	GS1 Taiwan	
participant	Nele De Flou	GS1 Belgium & Luxembourg	
participant	Ray Delnicki	GS1 US	
participant	Sarah Earleywine	IDEA (US)	
participant	Carol Edison	General Mills, Inc.	
participant	Wim Fransen	EskoArtwork	
participant	Jamie Garner	Itarus Limited	
participant	Anders Grangard	GS1 Global Office	
participant	Phil Hand	JDA Software	
participant	Eileen Harpell	GS1 Community Room Staff	
participant	Jay Heavilon	ARS Interactive	
participant	Stephen Kaufman	Schawk, Inc.	
participant	Jan-Peter Klijn	Royal Sens	
participant	Charles Kobayashi	RFID Alliance Corporation	
participant	John Ling	Boehmer Box LP	
participant	Robert Mertens	Matthews Brand Solution Europe and Asia	
participant	Jesse Moen	Schawk, Inc.	
participant	Traci Ottens	Dassault Systemes	
participant	Dave Parker	Phototype	
participant	Tom Poehlman	Kimberly-Clark Corporation	
participant	Rick Ralston	Coca-Cola Company (The)	
participant	David Rohe	Schawk, Inc.	
participant	Andrea Rust	Phototype	
participant	Rosalie Schill	ipiit	
participant	Michael Schroeder	Siemens	
participant	Anthony Senike	Schawk, Inc.	
participant	Jim Skibbie	Schawk, Inc.	
participant	Roman Stepchuk	General Mills, Inc.	
participant	Susie Stitzel	EskoArtwork	



Function	Name	Company / organisation	
participant	Danilo Suntal	Procter & Gamble Co.	
participant	Tanja Thomsen	GS1 Germany	
participant	Chris Ulliott	Sonoco Trident	
participant	Jon Verb	Bar Code Graphics, Inc.	
participant	Dani Yusdiar	GS1 Indonesia	
participant	Greg Zwanziger	SUPERVALU	

# 9.2 **Development Team Members**

Function	Name	Organisation
GSMP Process Lead	David Buckley	GS1 Global Office
Technical Development Lead	Miklos Bolyky	GS1 Global Office
Peer Review	Mark Van Eeghem	GS1 Global Office